

This is the accepted manuscript version of the article

Properties, requirements and possibilities of smart windows for dynamic daylight and solar energy control in buildings: A state-of-the-art review.

Baetens, R., Jelle, B. P., & Gustavsen, A.

Citation for the published version (APA 6th)

Baetens, R., Jelle, B. P., & Gustavsen, A. (2010). Properties, requirements and possibilities of smart windows for dynamic daylight and solar energy control in buildings: A state-of-the-art review. Solar Energy Materials and Solar Cells, 94(2), 87-105. doi:https://doi.org/10.1016/j.solmat.2009.08.021

This is accepted manuscript version. It may contain differences from the journal's pdf version.

This file was downloaded from SINTEFs Open Archive, the institutional repository at SINTEF http://brage.bibsys.no/sintef

Properties, Requirements and Possibilities of Smart Windows for Dynamic Daylight and Solar Energy Control in Buildings: State-of-the-Art

Ruben Baetens^{a,b}, Bjørn Petter Jelle^{a,c,*} and Arild Gustavsen^d

^a Department of Building Materials and Structures, SINTEF Building and Infrastructure, NO-7465 Trondheim, Norway.

^b Department of Architecture, Urbanism and Planning, Catholic University of Leuven, 3001 Heverlee, Belgium.

^c Department of Civil and Transport Engineering, Norwegian University of Science and Technology, NO-7491 Trondheim, Norway.

^d Department of Architectural Design, History and Technology, Norwegian University of Science and Technology, NO-7491 Trondheim, Norway.

* Corresponding author: bjorn.petter.jelle@sintef.no, tel. +47 73 593377, fax +47 73 593380.

Abstract

A survey on prototype and currently commercial dynamic tintable smart windows has been carried out. The technologies of electrochromic, gasochromic, liquid crystal and electrophoretic or suspended-particle devices were examined and compared for dynamic daylight and solar energy control in buildings. Presently, state-of-the art commercial electrochromic windows seem most promising to reduce cooling loads, heating loads and lighting energy in buildings, where they have been found most reliable and able to modulate the transmittance up to 68 percent of the total solar spectrum. Their efficiency has already been proven in hot Californian climates, but more research is necessary to validate the products for colder climates, and to improve furthermore the commercial products in order to control the indoor climate in a more energy efficient way by reducing both heating and cooling loads.

Keywords: Transparent conductor, Smart window, Electrochromic window, Gasochromic window, Liquid crystal window, Suspended-particle window, Electrophoretic window, Daylight control, Solar energy control.

Contents

| Abstract |
|--|
| Contents |
| 1. Introduction |
| 2. Transparent conductors |
| 3. Electrochromic windows |
| 3.1. Tungsten oxide |
| 3.2. Other electrochromic metal oxides |
| 3.2.1. Nickel oxide |
| 3.2.2. Iridium oxide |
| 3.2.3. Niobium oxide |
| 3.2.4. Other inorganic electrochromics |
| 3.3. Polymer electrochromics |
| 3.2.1. Polyaniline |
| |
| 3.4. Electrochromic windows and devices |
| 3.2.1. Tungsten-based electrochromic windows3.2.2. Non-tungsten-based electrochromic windows |
| 3.2.3. Photovoltaic integrated electrochromic devices |
| 3.2.4. All-solid-state switchable mirrors |
| 3.5. Gasochromic windows and devices 1 |
| 3.5.1. WO ₃ -based gasochromic windows |
| 3.5.2. Gasochromic switchable mirrors 1 |
| 4. Liquid crystal devices |
| 5. Electrophoretic or suspended-particle devices 1 |
| 6. Commercially available smart windows 1 |
| 6.1. Requirements and expectations 1 |
| 6.2. Transparent conductors 1 |
| 6.3. Electrochromic windows |
| 6.3.1. Properties of available electrochromic windows 1 |
| 6.3.2. Aesthetic and energetic consequences of available electrochromic windows 1 |
| 6.4. Gasochromic windows 1 |
| 6.5. Liquid crystal smart windows 1 |
| 6.6. Suspended-particle smart windows |
| 6.5.1. Properties of available suspended-particle windows 6.5.2. Applicability of available suspended-particle widows |
| 6. Conclusions |
| Acknowledgements |
| References |
| Appendix A - List of transparent conductor manufacturers 2 |
| Appendix B - List of smart window manufacturers |
| FF |

1. Introduction

Windows are often regarded as a less energy efficient building component with a larger maintenance requirement. Nevertheless, their technology has grown by leaps over the last several years. A new class of windows promises to set the technology bar even higher. Dynamic tintable or so-called *smart* windows, where an example is shown in Fig.1, can change properties such as the solar factor and the transmission of radiation in the solar spectrum in response to an electric current or to the changing environmental conditions themselves. The application of such windows may lead towards a drastic reduction of the energy consumption of highly glazed buildings by reducing cooling loads, heating loads and the demand for electric lighting. Heating loads may be reduced compared to glazings with static low-emissivity coatings and similar, i.e. as smart windows have the possibility to admit more of the solar energy when heating is needed.

Various techniques are known to derive switchable windows. However, taking into account the specific properties of window glazing in buildings, one strict rule has to be reckoned with: A transparent mode of the glazing has to be possible. Presently, three different technologies with external triggering signal are commonly known for this purpose and start to be available on the market: Chromic materials, liquid crystals and electrophoretic or suspended-particle devices. Here, the chromic devices may be divided in four categories, i.e. electrochromic, gasochromic, photochromic and thermochromic devices, where the last two possibilities will respond automatically to respectively changes in light and temperature. However, because one can not control the outdoor weather conditions and hence neither the properties of the photo- and thermochromic windows, they will be mostly neglected in this review.

Smart windows are to be judged on several specific factors. Of most importance are their transmittance modulation range in the visible and whole solar spectrum. The modulation range is often expressed for a single wavelength in literature, but this gives little or no information on the overall performance of the smart device. Secondly, the expected lifetime and number of achieved cycles without or only minor degradation are of uttermost importance. Thirdly, the switching time for colouration and bleaching is important, mostly expressed as the time necessary to reach 90 % of its maximum modulation range. The magnitude of the switching time is strongly connected to the size of the device, as large devices tend to have long switching times. Furthermore, the achieved window size, the total energy consumption, the operating voltage and the operating temperature range are of importance.

Within this work, a review is given on the current technology of these smart window technologies. Main questions within this review are *how do different devices obtain their dynamic tintable properties, which possibilities are available today to adapt the performance of these devices* and *how do the different technologies perform under laboratory conditions?* However, there is no aim within this review to give a historical overview on the subject. The real focus in this study lies within commercial available smart windows. A survey is performed on what types of smart windows are currently available on the market and their properties and potential for daylight and solar energy control in buildings. The aim is to find out which technologies are of most interest for the mentioned building applications and which are most developed today.



Fig.1. Switching sequence of an electrochromic laminated glass (Gesimat 2009).

2. Transparent conductors

Before we look closer on the properties of the different types of smart windows, transparent conductors (TC) have to be treated. TCs are a major issue for all electrically activated devices because of the need for a high-quality TC and their costs. TCs need a high transparency in order to let the active part of the smart windows regulate as much as possible. Furthermore, the TCs need a high electronic conductivity to provide a low voltage drop along the conductor surface. For the field effect devices, i.e. liquid crystals and electrophoretics or dispersed particles (see Chs.5-6), the need for the lowest resistivity for large areas is less than for electrochromics (Lampert 1998).

The most widely used transparent conductor in all kind of devices, e.g. touch screens, is tin-doped indium oxide $In_2O_3(Sn)$ (ITO), which may be replaced by heavily doped conductors such as SnO_2 :F (FTO), ZnO:Al or ZnO:Ga, while many more are available as shown by Granqvist (2007). However, ITO is in short supply. In fact, one predicts that we could run out of indium, a silvery metal produced as a by-product of zinc mining, in the next 10 years. The price of the metal has raised from around US \$100 per kilogram to nearly \$1000 in the past six years. Several new promising TCs related to energy applications are offered in the last decade:

- *i.* Based on current technology, PEDOT or poly(3,4-ethylenedioxythiophene) seems the best alternative as TC (Groenendaal *et al.* 2000, 2001; Simpson *et al.* 2005). The polymer combines a transmittance above 0.90 with an electrical resistivity currently below 400 Ω/\Box for commercial products. However, long-term stability remains a problem: PEDOT degrades over time if exposed to light or heat.
- *ii.* Carbon nanotubes (CNT) layers seem more promising compared to PEDOT, but are far from large-area applications (Dresselhaus *et al.* 2004; Ulbricht *et al.* 2007). Carbon nanotube layers have a high transparency in the visible and IR spectrum and sheet resistances around $10^{-4} \Omega/\Box$ have been measured. The sheet resistance increases by increasing transmittance. CNT networks are p-type conductors, whereas traditional transparent conductors are exclusively n-type. The availability of a p-type transparent conductor could lead to new cell designs that simplify manufacturing and improve efficiency: They are easier and cheaper than ITO to deposit on glass and plastic surfaces, since they can be formed into a solution, compared to ITO which has to be sputtered onto a surface in a vacuum.
- *iii.* A third new material is $12\text{CaO}\cdot7\text{Al}_2\text{O}_3$, often denoted as C12A7 (Hayashi *et al.* 2002), which itself is an electrochromic material and turns green by a process involving $\text{H}^0 \rightarrow \text{H}^+ + \text{e}^-$ after incorporation of hydrogen inside the cages. However, even if the C12A7 type of TCs is very interesting, the current properties are far from possible applications in electrochromic windows.

A complete overview on the market of ITO and alternative transparent conductors is out of the scope of this work, but can be found in NanoMarkets (2009). One may conclude that ITO will far from disappear because too many products rely on it, but the future for high-performing transparent conductors in electronic devices as well as smart windows may currently lies in CNTs.

3. Electrochromic windows

Electrochromism is the property of a device to change its optical properties reversibly if an external potential is applied, associated with ion insertion and extraction processes. The electrochromic device mostly consists of several layers. The basis is a glass or plastic covered by a transparent conducting film, i.e. mostly ITO (see Ch.2), on which one (or multiple) cathodic electroactive layer(s) are affixed. These are followed by a layer of ion conductor, on its turn followed by an ion-storage film or one (or multiple) complimentary anodic electroactive layers and another transparent conducting film.

The electroactive layers, often denoted as *electrochromics*, change their optical properties by switching between their oxidized and reduced form. Electrochromism may be seen as a device characteristic instead of material property. Most favourable are electrochromics that are reflecting in their coloured state instead of absorbing, but this has been found very difficult and most electrochromics are absorbing. By combining different type of electrochromics, ion-storage films and ion conductors, different properties can be obtained for the device, where the modulation range, durability and switching speeds can be optimized.

Many of these electrochromics are well-known today. Most important are the metal oxides, of which tungsten oxide is the most well-known, but also electrochromic polymers are applied in electrochromic windows and devices.

3.1. Tungsten oxide

The electrochromic phenomenon of materials was originally discovered in tungsten oxide WO_3 thin films, and remains until now the most promising, most studied and most applied electrochromic material in EC windows and devices. Electrochromism of tungsten oxide is a complex phenomenon and is still not yet completely understood, but it may and can be represented by the simple reaction

(transparent)
$$WO_3 + xM^+ + xe^- \leftrightarrow M_xWO_3$$
 (deep blue) (1)

where M^+ can be H^+ , Li^+ , Na^+ or K^+ , 0 < x < 1 and where e⁻ are denoting electrons. WO₃ turns blue, while doping the oxide with molybdenum Mo provides colour neutrality. Depending on the crystallinity of the tungsten layer, tungsten oxide obtains its modulation due to reflectance or absorbance. One example of transmittance regulation in an electrochromic window incorporating WO₃ is shown in Fig.2.

Extensive reviews on tungsten oxide films have been written previously, where 'Case study on tungsten oxide' in Granqvist (1995) and its completion with Granqvist (2000), and 'Colouration of tungsten oxide films: A model for optically active coatings' by Bange (1999) are among the most comprehensive. Also recent possibilities have been expressed (Georg *et al.* 2008; Deb 2008) and we would like to refer to these works for more detailed information on the colouration mechanisms of tungsten oxide.

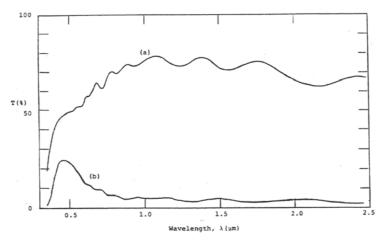


Fig.2. Spectral transmittance vs. wavelength for a smart window $(ITO/WO_3/LiNbO_3/V_2O_5/In_2O_3)$ (Goldner et al. 1988).

3.2. Other electrochromic metal oxides

Many other electrochromic metal oxides are known besides WO₃ and applied in prototype electrochromic windows, e.g. Bi₂O₃, CeO₂, CoO, CuO, FeOOH, Fe₂O₃, Fe₃O₄, FeO, MnO₂, MoO₃, P₂O_{2-y}, RhO₃, RuO₂,

 SnO_2 , Ta_2O_5 , TiO_2 and V_2O_5 , but most interest lately goes towards nickel oxide $Ni^{II}O_{(1-y)}H_z$, iridium dioxide IrO_2 and niobium pentoxide Nb_2O_5 .

3.2.1. Nickel oxide

Films based on NiO have enjoyed much interest lately because they combine a reasonable cost with excellent electrochromic properties, which even can be improved by mixing NiO with wide band gap oxides such as MgO or Al₂O₃ (Garcia-Miquel *et al.* 2003; Avendaño *et al.* 2004, 2006, 2007; Penin *et al.* 2006; Liu *et al.* 2008; Vidales-Hurtado & Mendoza-Galvín 2008; Zayim *et al.* 2008; Zelazowska & Rysiakiewicz-Pasek 2008; Huang *et al.* 2009; Lou *et al.* 2009). NiO:X, i.e. where X is Mg, Al, Si, V, Zr, Nb, Ag, Ta, Li, Al or B, has been found complementary with WO₃:X in the visible and near IR: pairing them in a complete device results in a very dark colour neutral system (Michalak *et al.* 1999). The main effect of electrochromic effect takes place in the UV and VIS spectra and reaches a very high colouration efficiency between 100 cm²/C at 340 nm and 25 cm²/C at 800 nm. A 200 nm layer has been defined by a T_{vis} of 0.80-0.10 at an oxygen concentration somewhat below 1.5 %.

(transparent)
$$Ni(OH)_2 \leftrightarrow NiOOH + H^+ + e^-$$
 (grey) (2)

$$(transparent) \operatorname{NiOH} + \operatorname{Ni}(OH)_2 \leftrightarrow \operatorname{Ni}_2O_3 + 3H^+ + 3e^- (brownish)$$
(3)

3.2.2. Iridium oxide

Also films based on IrO_2 and Ir_2O_3 have enjoyed an increased interest lately (Nishio *et al.* 1999, Backholm *et al.* 2006, 2008; Backholm & Nikklason 2008; Jiang et al. 2008). While IrO_2 -based films are excessively expensive, good electrochromic properties are obtained after dilution with the much cheaper Ta_2O_5 .

$$(transparent) Ir_2O_3 \cdot xH_2O \leftrightarrow Ir_2O_4 \cdot (x-1)H_2O + 2H^+ + 2e^- (brown)$$
(4)

3.2.3. Niobium oxide

The interest in niobium pentoxide Nb₂O₅ has increased in the last decade because of its promising electrochromic properties (Maček et al. 1997, Pehlivan *et al.* 2003; Pehlivan *et al.* 2005; Heusing *et al.* 2006; Mujawar *et al.* 2006, 2007; Romero *et al.* 2009). Pure Nb₂O₅ and doped Nb₂O₅:X, i.e. where X is Sn, Zr, Ti, Li, Mo, WO₃ or TiO₂, layers change colour by insertion of H⁺ or Li⁺ ions from transparent to brown, blue or grey depending on the crystallinity of the layer.

(transparent)
$$Nb_2O_5 + xM^+ + xe^- \leftrightarrow M_xNb_2O_5$$
 (blue, brown or grey) (5)

Undoped Nb₂O₅ has a high transmittance of 0.80 up to 0.92 in the visible region for the bleached state (see Fig.3) and transmittances between 0.10 and 0.30 are obtained in the coloured state, with relatively slow colouring and bleaching times. The disadvantage of the Nb₂O₅ layers is their small colouration efficiency CE of about 12 to 27 cm²/C compared to the CE of 37 to 50 cm²/C of tungsten oxide.

Lithiated niobium oxide $Li_xNb_2O_y$ films exhibits a much higher electrochromic reversibility, where bleaching is accomplished after a few seconds, while colouring times remain the same.

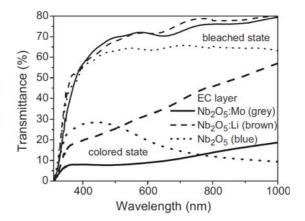


Fig.3. Transmittance spectra of undoped and Mo- and Li-doped Nb₂O₅:X sol-gel double layers on K-glass in the coloured and bleached state at -2.2/+1 V (Heusing *et al.* 2006).

Not all inorganic electrochromics are metal oxides. One of them is the widely studied Prussian blue (PB), i.e. K₃Fe(CN)₆, (Jelle *et al.* 1993, 1998; Jelle & Hagen 1993, 1994, 1998, 1999; Ho 1999; Agnyhotry *et al.* 2006; Cheng et al. 2007) which colour reaction may be described as

(transparent)
$$M_2Fe^{II}[Fe(CN)_6] \leftrightarrow MFe^{III}[Fe(CN)_6] + M^+ + e^-$$
 (blue) (6)

where M^+ is a cation, e.g. K^+ . PB is the prototype of a polynuclear transition metal hexacyanometallate with the general formula $M'_k[M''(CN)_6]_l$ (*l*,*k* integers), where M' and M'' are transition metals with different formal oxidation numbers (Romani & Radhakrishnan 2002). The electrochemical reduction and oxidation of PB can lead to Prussian White and Prussian Green respectively. A cycle life of 10⁵ cycles has been found in solutions of pH 2-3, while also depositing a PB film on a polyaniline coating (see Ch.3.3.1) yields a superior cycling lifetime compared to a PB film deposited directly onto a platinum or ITO substrate. Besides, a symbiotic relationship between polyaniline and PB is found resulting in enhanced colouration (Jelle *et al.* 1993, 1998; Jelle & Hagen 1993, 1994, 1998, 1999).

Transmittance spectra of pure Prussian blue have been studied by Jelle *et al.* (1998) with the 'hole method' in a solid state device containing tungsten oxide, polyaniline and PB. Here, the transmittance spectra of a single layer EC at various colouration stages have been measured and calculated by comparing the transmittance spectra of different devices with holes in an electrochromic layer with the reference device without electrochromic layers.

3.3. Polymer electrochromics

Besides the oxide films there are also organic films available with EC properties, but most of them show UV degradation and are hence less likely for possible energy-related applications in exterior *smart* glazing. Many different polymers have been incorporated in prototype EC devices, e.g. poly- and monomeric pyrrole, viologens, 4,4'-diaminodiphenyl sulfone, poly(3-metylthiophene) or diclofenac, but most interest lately goes towards polyaniline (PANI) and poly(3,4-ethylene-dioxythiophene) (PEDOT). As for the inorganic electrochromic materials, the electrochromic polymers do also need to have a transparent state for application in smart windows.

3.3.1. Polyaniline

Polyaniline is a conducting polymer which may undergo colour changes from a transparent state to violet by both a redox process and proton doping. A simplified formula for PANI consisting of reduced and oxidized units can be written as $[(-B-N(H)-B-N(H)-)_x(-B-N=Q=N-)_{1-x}]_y$ with benzenoid and quinoid units (see Fig.4). This conversion of benzenoid units into quinoid units results in a typical absorption peak around 600-700 nm. PANI is one of the most extensively researched electrochromic material till date, owing to its good electrochemical cycling stability in non-aqueous electrolytes above 10^6 cycles, its low cost and ease of processing by electrodeposition or liquid casting techniques. High colour contrast is usually observed for thick films (>1 µm) of PANI but it is achieved at the expense of switching speed (Deepa *et al.* 2007).

Recently, a new class of hybrid polymers has been developed at the *Nanyang Technical University* of Singapore (Xiong *et al.* 2007, 2008; Zhang *et al.* 2009) based on aniline, with a 40% enhancement in electrochromic contrast at their λ_{max} compared to PANI (see Fig.5) because of more accessible doping sites and with increased electrochemical stability.

The polymer polyaniline-tethered polyhedral oligomeric silsesquioxane (POSS-PANI) was synthesized through copolymerization of aniline with octa(aminophanyl) silsesquioxane (OAPS) in the presence of dodecylbenzene sulphonic acid (DBSA) or poly(4-styrene sulfonic acid) (PSS) as dopant, with a feed molar ratio of OAPS to aniline of 0.5/99.5. A loosely-packed structure is formed because of covalent binding of the PANI chains to the POSS nanocages, creating a nano-porous structure and allowing easy ion movement during redox switching, proven by an increased ionic conductivity by one order of magnitude and a decrease of up to 2 orders of magnitude compared to PANI. When switched from -2.0 to +2.0 V, 0.5 % POSS-PANI|PSS has a total change in absorbance ΔA of 0.66 at λ_{max} compared to 0.44 for PANI/PSS. The coloration time of POSS-PANI|PSS has been found approximately equal to that of PANI/PSS, but the bleaching times have been found slightly shorter.

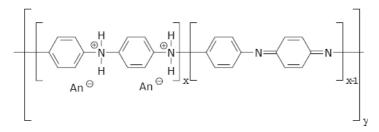


Fig.4. A simplified formula for PANI consisting of reduced and oxidized units with benzenoid (B) and quinoid (Q) units that may be written as $[(-B-N(H)-B-N(H)-)_x(-B-N=Q=N-)_{1-x}]_v$ (USC 2009).

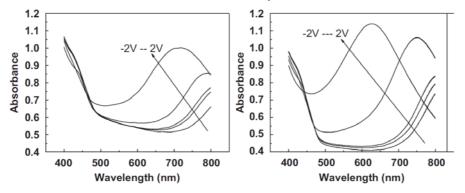


Fig.5. [left] UV-vis absorbance spectra of the complementary EC device PET|ITO|PANI|Electrolyte|WO₃|ITO|PET and [right] PET|ITO|POSS-PANI|Electrolyte|WO₃|ITO|PET switched at different potentials (2.0, 1.0, 0, -1.0, -2.0 V) (Zhang *et al.* 2009).

3.3.2. Poly(3,4-ethylenedioxythiophene)

Electrochromic applications based on π -type polymers have also drawn a lot of attention due to their ease of colouring, high electrochromic contrast and fast response times, of which poly(3,4-ethylenedioxythiophene) (PEDOT) and its derivates are most researched. PEDOT switches from blue in the neutral state to transparent in the oxidized state, but has a rather weak electrochromic contrast. As far as known by the authors, a maximum transmittance change ΔT_{610} of 0.65 has been measured (Ko *et al.* 2004).

3.4 All-solid-state electrochromic windows and devices

Many of the properties obtained for single electrochromic materials are obtained by analysing the potentiastatic response of a thin film while immersed in an electrolyte. By combining different types of these electrochromics, ion-storage films and ion conductors, different properties can be obtained for the device, where the modulation range, durability and switching speeds can be optimized. However, a viable electrochromic window (ECW) is more than the sum of its components. It represents these parts assembled and working together.

For future applications, one must focus on large-area windows and cyclablity, two factors that are mostly neglected in scientific literature.

A division in electrochromics has been made as organic and inorganic materials, but this division is not possible for ECWs because many use both organic and inorganic electrochromic materials within the same device. More appropriate here is to make a division between devices containing tungsten oxide and devices which do not. Tungsten oxide WO₃ is widely known for its good electrochromic properties and stability resulting in many tungsten-based prototype and commercial EC windows and devices, while tungsten-free electrochromic devices are *rather* rare.

3.4.1. Tungsten-based electrochromic windows

Tungsten oxide WO_3 is used in a wide range of electrochromic devices. A selection is given on WO_3 based electrochromic windows and their properties in Table 1 based on the previous mentioned electrochromics, but many more devices can be found in literature.

So far, the largest modulation ranges found in literature are from WO₃-based devices, but modulations ranges higher than 0.50 in T_{sol} or T_{vis} are rare. A transmittance modulation of 0.56 is achieved by Jelle &

Hagen (1994) for a WO₃|PB|PANI device for the complete solar spectrum, while a range of 0.55 for the visible spectrum has been achieved by Nagai *et al.* (1999) for a relatively large WO₃|NiO device of 40 by 60 cm². However, these values are widely surpassed by the values retrieved by Schlotter *et al.* (1994) with a single active but thicker WO₃ layer resulting in a modulation range of 0.74 and 0.68 for T_{vis} and T_{sol} , respectively (e.g. Fig.6). Degradation occurs *rather* fast in this last model, but the resulting modulation ranges after 16 000 cycles remain very high compared to other electrochromic devices.

Table 1. Data for WO₃-based electrochromic devices found in literature showing materials, sample size, modulation range, the performed number of colouring/bleaching cycles and the switching time for colouration and bleaching $\tau_{c/b}$. G denotes glass, P denotes polymer and the subscript for T signifies the wavelength in nm for which the values have been obtained.

| | WO ₃ -based construction | Size [cm ²] | T [-] | cycles | $\mathbf{T}_{c/b}\left[\mathbf{S}\right]$ | Reference |
|----|---|-------------------------|---|---------------------|---|--|
| 1. | $G ITO \textbf{WO}_{3} PVB:LiClO_{4} CeTiO_{x} ITO G$ | 100 | T _{sol} 0.73-0.045 | 16·10 ³ | 60 | Schlotter et al. (1994) |
| | | | T _{vis} 0.81-0.07 | | | |
| | WO3 NiO-based construction | Size [cm ²] | T [-] | cycles | тс/b [s] | Reference |
| 1. | G ITO WO 3 PMMA-PC-Li ⁺ NiO ITO G | - | T ₆₀₀ 0.78-0.31 | 10 ⁴ | - | Lechner et al. (1998) |
| 2. | $G ITO \textbf{WO}_{3} ZrP\cdot xH_{2}O ZrO_{2} \textbf{NiO} ITO G$ | 25 | $\begin{array}{c} T_{vis} \ 0.74 0.38 \\ T_{sol} \ 0.53 0.25 \end{array}$ | - | 60 | Azens <i>et al.</i> (1998) Karlsson & Roos (2000) |
| 3. | $G SnO_2 \textbf{WO}_3 PVDF\text{-}Li^+ \textbf{NiO:Li} SnO_2 G$ | 7 | T _{vis} 0.75-0.02 | - | - | Michalak et al. (1999) |
| 4. | $G ITO \textbf{WO_3} Ta_2O_5 \textbf{NiO} ITO G$ | 2 400 | T _{vis} 0.73-0.18 | 105 | - | Nagai et al. (1999) |
| | | | T _{sol} 0.55-0.11 | | | |
| 5. | $G SnO_2 \textbf{WO_3} PEO/PEGMA:Li^+ \textbf{NiO:Li} SnO_2 G$ | 144 | T _{vis} 0.70-0.27 | - | 120 | Pennisi et al. (1999) |
| 6. | $G/P ITO \textbf{WO}_3 ZrP ZrO_2 \textbf{NiO} ITO G/P$ | 20 | $T_{vis} 0.75$ -0.14 | 10 ³ | 180/60 | Kullman et al. (2000) |
| 7. | P ITO WO₃ PMMA-PPG-Li ⁺ NiO ITO P | 220 | T ₅₅₀ 0.70-0.35 | 5·10 ³ | 200 | Granqvist et al. (2003) |
| 8. | G FTO WO ₃ P-3 NiO FTO G | 12.5 | T _{vis} 0.58-0.06 | 10 ³ | 2 | Zelazowska (2008) |
| | WO3 IrO2-based construction | Size [cm ²] | T [-] | cycles | тс/b [s] | Reference |
| 1. | G/P ITO WO₃ Ta2O5 IrO ₂ ITO | 30 | T ₅₅₀ 0.70-0.18 | 3.5 10 ⁴ | - | O'Brien et al. (1999) |
| | WO ₃ Polymer-based construction | Size [cm ²] | T [-] | cycles | $T_{c/b}\left[S\right]$ | Reference |
| 1. | G ITO WO 3 PAMPS PANI ITO G | 2 | T _{sol} 0.74-0.35 | - | 11/11 | Jelle & Hagen (1993) |
| 2. | G ITO WO 3 PAMPS PB PANI ITO G | 2 | T _{sol} 0.73-0.23 | 4·10 ³ | 34/23 | Jelle & Hagen (1993) |
| 3. | $G ITO \textbf{WO_3} PAMPS \textbf{PB} \textbf{PANI} ITO G (another version)$ | 2.8 | T _{sol} 0.64-0.08 | - | 300/100 | Jelle & Hagen (1994) |
| 4. | $G SnO_2 \textbf{WO_3} PVSA:PVP:H^{+} \textbf{PB} SnO_2 G$ | 155 | T ₅₅₀ 0.72-0.06 | $2 \cdot 10^4$ | 30 | Но (1999) |
| 5. | G ITO WO₃ PAMPS:L PANI-CSA AR ZnSe AR | - | $R_{1200} 0.65 \text{-} 0.22$ | 900 | 9 | Topart & H. (1999) |
| 6. | $P ITO \textbf{WO_3:H_2O} PVDF\text{-}HFP\text{-}Li^{+} \textbf{PANI} ITO P$ | - | T ₈₀₀ 0.12-0.02 | - | - | Marcel & T. (2001) |

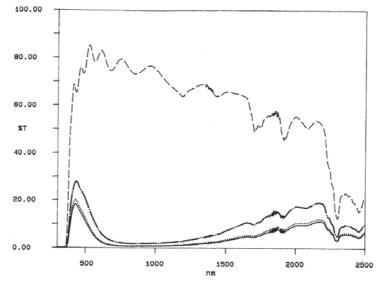


Fig.6. Spectral transmittance of a WO₃-based electrochromic window (Schlotter 1994).

3.4.2. Non-tungsten-based electrochromic windows

Compared to the amount of published tungsten-based smart windows, tungsten-less devices are rare. Most of them concern of niobiumoxide-based electrochromic device and all-polymer devices. However, only small devices have been found and the cyclability is *rather* poor for the polymer devices compared to earlier stated tungsten devices.

A selection is given on non-tungsten electrochromic windows and their properties in Table 2 based on the previous mentioned electrochromics, but many more devices can be found in literature.

Table 2. Data for non-tungsten electrochromic devices found in literature showing materials, sample size, modulation range, the performed number of cycles and the switching time for colouration and bleaching $\tau_{c/b}$.

| | Nb ₂ O ₅ -based construction | Size [cm ²] | T [-] | cycles | T _{c/b} [S] | Reference |
|----|---|-------------------------|----------------------------|--------------------|----------------------|-----------------------|
| 1. | $G SnO_2 \textbf{Nb}_2\textbf{O}_5\textbf{:}\textbf{Li} Ormolyte\text{-}Li^+ SnO_2\textbf{:}Sb\textbf{:}Mo SnO_2 G$ | 9 | T ₅₅₀ 0.70-0.20 | - | 120 | Orel et al. (1999) |
| 2. | $G FTO \textbf{Nb_2O_5:Li} PC:LiClO_4 (CeO_2)_x(TiO_2)_{1\cdot x} TFO G$ | 50 | $\Delta T_{0-1000} 0.14$ | $2 \cdot 10^{3}$ | - | Heusing et al. (2006) |
| 3. | $G FTO \textbf{Nb}_2\textbf{O}_5\textbf{:}\textbf{Mo} PC\text{:}LiClO_4 (CeO_2)_x(TiO_2)_{1\text{-}x} TFO G$ | 1 200 | T ₅₅₀ 0.60-0.25 | 55·10 ³ | 180 | Heusing et al. (2006) |
| | Polymer-based construction | Size [cm ²] | T [-] | cycles | T _{c/b} [S] | Reference |
| 1. | G ITO PEDOT PC PANI ITO G | 4 | T ₅₇₀ 0.58-0.14 | $2 \cdot 10^4$ | 30 | Lin & Ho (2006) |
| 2. | P ITO PEDOT:PSS PEO-PC-LiClO ₄ PANI:CSA ITO P | 4 | T ₆₃₀ 0.64-0.22 | 15·10 ³ | 30 | Huang et al. (2006) |
| | $P ITO \textbf{PEDOT:PSS} PEO\text{-}PC\text{-}LiClO_4 \textbf{PANI:PSS} ITO P$ | | T ₆₃₀ 0.65-0.25 | | | |
| 3. | P ITO PEDOT:DMF IL-BF ₄ PEDOT:DMF ITO P | 4 | $\Delta T_{vis} 0.51$ | - | 3/4 | Pozo-G. et al. (2008) |
| 4. | P ITO PEDOT:CVD salt electrolyte ITO PET | 1 | $\Delta T_{566} 0.48$ | 150 | 13/8.5 | Lock et al. (2007) |
| 5. | P PANI Au PES PVOH PET Au P | - | $\Delta R_{800-1200} 0.24$ | - | - | Li et al. (2009) |

3.4.3. Photovoltaic integrated electrochromic devices

EC windows with no external wiring are most desirable in the building industry. Here, an integrated photovoltaic-powered window is an obvious choice, particularly because PV and EC technology have compatible operational characteristics (see Table 3).

Table 3. Data for photovoltaic integrated electrochromic devices found in literature showing materials, sample size, modulation range, the performed number of cycles and the switching time for colouration and bleaching $\tau_{c/b}$.

| | Photovoltaic EC construction | Size [cm ²] | Size [cm ²] T [-] | | T _{c/b} [S] | Reference |
|----|---|-------------------------|-------------------------------|---|----------------------|-----------------------|
| 1. | G ITO WO ₃ TiO ₂ IC TCO | - | T ₇₈₈ 0.70-0.54 | - | 120 | Bechinger & G. (1998) |
| 2. | $G TCO \textbf{WO_3:Li} LiAlF_4 \textbf{V_2O_3} TCO \textbf{a-SiC:N-p-i-n} TCO G$ | - | - | - | - | Deb et al. (2001) |
| 3. | $G \textbf{WO_3:Li} LiAlF_4 \textbf{V_2O_5} \textbf{a-SiC:H-p-i-n} TCO G$ | - | T ₆₇₀ 0.60-0.10 | - | - | Deb et al. (2001) |
| 4. | $G TCO \textbf{WO_3} \textbf{TiO_2} LiI:I_2:PC Pt TCO G$ | 25 | T _{sol} 0.26-0.02 | - | 120 | Hauch et al. (2001) |
| 5. | G ITO TiO_{2-x}N_x NiO NaHCO ₃ /NaOH Pt | 6 | T ₅₀₀ 0.87-0.15 | - | 1 h | Huang et al. (2009) |

Self-powered photovoltaic electrochromic devices have been built by the *National Renewable Energy Laboratory* of Golden, USA. The development of a side-by-side PV-powered ECW (Benson *et al.* 1995; Bullock *et al.* 1996) resulted in the fabrication of a monolithic a-SiC:H PV-powered ECW of 16 cm² (Gao *et al.* 1999, 2000; Deb *et al.* 2001; Deb 2008) and monolithic dye-TiO₂ PV-powered ECWs up to 25 cm² (Bechinger & Gregg 1998; Hauch *et al.* 2001; Pichot *et al.* 2001). Here, the main concerns for future large-area applications are the possible loss of the energy generated by the PV device for larger dimensions, a small range of optical modulation and rather low transmittances in the clear state.

A wide band gap a-Si_{1-x}C_x:H n-i-p photovoltaic cell is employed (Gao *et al.* 1999, 2000; Deb *et al.* 2001; Deb 2008) as a semitransparent power supply. The PV cell has a transmittance of 0.80 over most of the visible light and maintains a 1-sun¹ open-circuit voltage V_{oc} of 0.92 V and short-circuit current J_{sc} of 2 mA/cm² for a thickness of 60 nm. Whereas a transparent conductor, i.e. SnO₂, separated the PV and the electrochromic device (ECD) in the side-by-side solution, the low-voltage ECD is deposited directly on top of the PC device in the monolithic solution, and consists of lithium based tungsten oxide and vanadium oxide as counter electrode, i.e. $Li_vWO_3|LiAIF_4|V_2O_5$. By properly controlling the thickness of

¹ Light intensity I_{light} is generally expressed in *suns*, where 1 sun is 1 kW/m². As a result, the *1-sun open-circuit voltage* V_{OC} represents the maximum voltage (at zero current) from a solar cell for a light irradiance of 1 sun or 1 kW/m² (Kerr & Cuevas 2004). Here, the mentioned V_{OC} of 0.9 V is rather high. Silicon solar cells on high quality single crystalline material have a 1-sun V_{OC} up to 730 mV, while commercial devices typically have a 1-sun V_{OC} around 600 mV.

each layer the colouring and bleaching voltages have been adjusted for compatibility with the PV device. Colouration occurred within the range of -0.6 to -1.3 V and bleaching within 0.1 to 0.6 V, with colouring and bleaching times of approximately 2 min. The absence of a middle conductor in the monolithic PV-ECD requires that both the colouring and bleaching current flows through the PV and EC device all the time. Therefore, the 2 V bleaching voltage includes the part required to overcome the built-in potential from the PV of approximately 0.8 V. The ECD itself has a transmittance of 0.63-0.20 at 670 nm at -1.0 and +1.0 V, but much lower values T_{sol} of 0.25-0.08 are obtained for the complete PV-EC device.

The use of a dye-TiO₂ photovoltaic cell (Bechinger & Gregg 1998; Hauch et al. 2001; Pichot et al. 2001) resulted in the same low value T_{sol} of 0.26-0.02 (Granqvist et al. 2003) for a simple LivWO₃|dye-TiO₂ device. The PV device has a Voc of 0.88 V, making it possible to bleach and colour the EC device in about 2 min. Compared to this low transmittance, much better transmittances T_{500} of 0.87-0.15 have been obtained by combining a $TiO_{2-x}N_x$ with nickel oxide as electrochromic layer (Huang *et al.* 2009).

3.4.4. All-solid-state switchable mirrors

Recently, all-solid-state switchable mirrors have been achieved at the National Institute of Advanced Industrial Science and Technology AIST (Japan) based on both the switchable properties of Mg₄Ni and the electrochromic properties of H_xWO₃ (Bao et al. 2008a, Tajima et al. 2008). Similar gasochromic switchable mirrors have been developed, as stated later-on in Ch.3.2, based on both MgNi_x and MnNiMg.

The device is a multilayer $Mg_4Ni|Pd|Al|Ta_2O_5|H_xWO_3|ITO$ on a PET sheet. For the switching property, the protons in H_xWO_3 are transported to the layer of Mg₄Ni by applying voltage whereafter both layers will turn to their transparent state, while Mg₄Ni is highly reflecting in the metallic state. The resulting T_{vis} are 0.47-0. 01 and switching occurred within 10 to 30 s when a voltage of 5 V was applied, depending on the ITO sheet resistance.

3.5. Gasochromic devices

The principle behind gasochromic windows is similar to that of solid-state gasochromic windows. An electrochromic is switched between a bleached and coloured state by hydrogen gas H_2 instead of applying a voltage. However, not all electrochromic materials can be coloured with hydrogen gas. The gasochromic devices are claimed to be simple and inexpensive, because only a single electrochromic layer is sufficient, and transparent electrically conducting layers are no longer necessary. The transmittance modulation of the gasochromic devices exceed these of most solid-state EC windows (see Table 4).

Gasochromic switching is an option for window applications, but it requires well controlled gas exchange processes. The effect has been studied in devices based on NiO, MoO₃ (Okumu et al. 2004; Yatsimirskii et al. 2005) and V_2O_5 (Shanak et al. 2005), but the best results for smart windows have been obtained for tungsten-based gasochromic devices. Usually, a thin catalytic layer of Pt or Pd is incorporated to facilitate the gasochromic effect, but the oxides remain electrically non-conducting.

Table 4. Data for gasochromic devices found in literature showing materials, sample size, modulation range for the transmittance or reflectance, the performed number of cycles and the switching time for colouration and bleaching.

| | Gasochromic device construction | Size [cm ²] | T [-] | cycles | T _{c/b} [S] | Reference |
|----|--|-------------------------|-------------------------------|--------|----------------------|-----------------------|
| 1 | $G \mathbf{WO}_3 Pt H_2/Ar G$ | 6 600 | $T_{vis} 0.77$ -0.06 | 20 000 | 20 | Wittwer et al. (2001) |
| | | | T _{sol} 0.76-0.05 | | | |
| 2. | $G H_2/Ar Pd ITO Pd ZrO_2 Pd Zr/ZrO_2 \textbf{MnNiMg} ITO G$ | - | R _{sol} 0.80-0.15 | 1 000 | - | Bao et al. (2007) |
| 3. | $G/P \mathbf{Pd:W-PTA} Pt H_2$ | - | T _{vis} 0.74-0.09 | - | 50/120 | Orel et al. (2007b) |
| | $G/P \mathbf{Pd:W-PTA/ICS-PPG} Pt H_2$ | - | $T_{vis} 0.86$ -0.05 | - | ~200 | |
| | $G/P Pt:WO_3 Pt H_2$ | - | $T_{vis} 0.64 \text{-} 0.09$ | - | 500/1000 | |

3.5.1. WO₃-based gasochromic windows

Gasochromic windows have been introduced based on the chromic properties of WO₃ (Schweiger et al. 1998; Georg et al. 1998, 2000a, 2000b, 2001a, 2001b, 2002, 2008; Opara-Krašovec et al. 2000, 2002; Wittwer et al. 2001, 2004; Yaacob et al. 2009) and palladium doped WO₃ (Zayat et al. 1998, Orel et al. 1998, 2002) as stated previously in Ch.3.1. Due to its high redox potential, it is possible to colour WO_3 with hydrogen gas H₂ which is not possible for most other electrochromic materials.

The optically active material is a sputtered, highly porous, columnar film of (doped) WO₃ with a typical thickness around 400 nm, coated by an 1 to 5 nm thin catalytic layer of platinum Pt. Exposed to a low concentration of H₂ in a carrier gas, it colours blue. A more neutral colour, i.e. grey-blue, can be obtained by using a mixture of WO₃ with molybdenum oxide $W_xMo_yO_3$, but this will result in inferior transmittances. On exposure to O₂, the layer bleaches back to its original state (see Fig.7). The exact mechanism of gasochromic colouration is not completely yet known, but could be summarized as follows (Opara-Krašovec *et al.* 2000):

$$(transparent) WO_3 + 2H_2 \rightarrow WO_3 + 4H \rightarrow H_2WO_3 + 2H \rightarrow WO_2 + H_2O \ (coloured) \tag{7}$$

(coloured)
$$2WO_2 + O_2 \rightarrow 2WO_3$$
 (transparent) (8)

Both the optical density and the rate of coloration can be varied by the choice of film thickness and/or gas concentration, but the dependence is weak. For testing, the gases were supplied from pressurized bottles, but generation of the gases by electrolysis is an obvious option and can be integrated into a façade without affecting the rest of the building.

Units with an area of 0.6 by 1.1 m² have been produced and tested over 20 000 cycles during three years without suffering any obvious damage. Transmittances T_{sol} of 0.76-0.05 and T_{vis} of 0.77-0.06 have been achieved. The transmittance is reduced to 10 % of its original value within 20 s during the colouring process and is returned to 95 % of this value within a minute by admitting 5 % oxygen to the system. Colouring could be accelerated by increasing the film thickness and/or gas concentration.

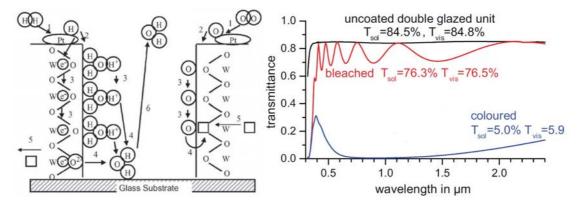


Fig.7. [left] Mechanism of colouration by H_2 in porous columnar WO₃. Dissociation of H_2 into 2 H occurs on the upper surface catalysed by Pt, whereas the reaction leading to formation of colour centres occurs on the internal pore surfaces, after diffusions by the protons along the pores in the presence of water & mechanism of bleaching by O_2 (Wittwer *et al.* 2004). [right] Transmittance for the coloured and bleached state of a gasochromic double-glazed unit with a WO₃ layer of 500 nm and a hydrogen concentration of 1 % (Wittwer *et al.* 2004)

3.5.2. Gasochromic switchable mirrors

A new possibility besides WO₃-based gasochromic windows has been brought up recently, resulting in so-called gasochromic mirrors. These devices are based on the same principle: A MgNi_x alloy (Wittwer *et al.* 2004; Yoshimura *et al.* 2006; Bao *et al.* 2007a; Bao *et al.* 2008b), MgTi (Bao *et al.* 2007b) or MnNiMg (Slack *et al.* 2006; Anders *et al.* 2008) with a palladium Pd catalyst will turn transparent by taking up hydrogen. Similar all-solid-state switchable mirrors have been developed recently (Bao *et al.* 2008a, Tajima *et al.* 2008) as stated earlier in Ch.3.4.4 based on both Mg₄Ni and H_xWO₃.

The gasochromic device developed by Anders *et al.* (2008) uses the cavity between both glass panes for the hydrogen storage (i.e. $0.01/0.99 \text{ H}_2/\text{Ar}$) and for which, as a result, gas transport is no longer necessary. In order to facilitate ion transport to and from the MnNiMg layer, a ZrO₂ ionic conductor and a ITO-layer are added as counter electrodes. The final device is H₂/Ar|Pd|ITO|Pd|ZrO₂|Pd|Zr/ZrO₂|MnNiMg|ITO for which the second Zr/ZrO₂ layer has been added to minimize diffusion of Pd into the MnNiMg layer and to protect the layer from oxidation. Films with a Mg content between 80 and 95 % perform well (see Fig.8), while an increased switching speed and a decreased upper end of the transmittance range is noticed with decreasing Mg content.

The stability of these devices still needs to be improved, i.e. typical degradation includes slowing down of the kinetics, related to Pd catalyst mobility. Degradation occurs quickly after 100 to 150 cycles (Anders *et al.* 2008), but up to 1 000 cycles have been achieved (Bao *et al.* 2007) by coating the metal layer with polyvinylacetate PVAc and cellulose acetate CA. Simultaneously, the transmittance in the non-metallic state increased with ~0.1 for wavelengths above 750 nm by coating with PVAc.

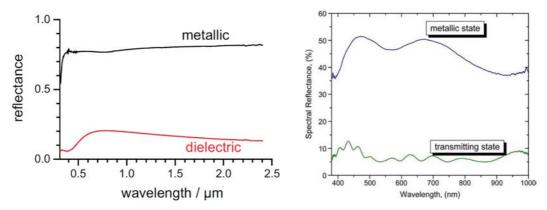


Fig.8. [left] Typical reflectance spectra of a MgNi_{0.15}|Pd and [right] of a MnNiMg|Zn|Pd gasochromic device (Wittwer *et al.* 2004; Anders *et al.* 2008)

4. Liquid crystal devices

Switchable devices based on liquid crystals (LC) offer another approach besides electrochromic and gasochromic devices. The mechanism of optical switching is a change in the orientation of liquid crystal molecules between two conductive electrodes by applying an electric field, resulting in a change of their transmittance (Fergason 1984; Doane *et al.* 1987). Liquid crystals come in six different types, i.e. nematic, smectic, twisted nematic, cholesteric (ChLCs), guest-host and ferroelectric, but mainly guest-host liquid crystals are applied in commercial switchable windows since the 1990s, of which polymer dispersed liquid crystals (PDLC) and encapsulated liquid crystals (NCAP) are the most common (Lampert 1998, 2003, 2004). Large-area PDLC windows are already commercially available, i.e. in sizes up to 1.0 by 2.8 m² by *Saint-Gobain glass*, and operate between 24 and 120 V. Recent research on commercial products show good results: A 20 μ m commercial PDLC layer by *DM Display Co. Ltd.* (Korea) has been used between ITO coated polyester films to achieve a 20 by 20 cm² device with T_{uv} 0.018-0.001, T_{vis} 0.62-0.061 and T_{nir} 0.384-0.129 (see Fig.9), while the haze coefficient changes from 0.09 to 0.90 (Park & Hong 2009). The device exhibits good temperature stability between 0 and 60°C, while a device of 125 by 350 cm² has been developed and found to be stable for 3 million times switching at 100 VAc.

However, the devices require continuous power resulting in a power consumption of 5 up to 20 W/m², while also long-term UV stability and high cost remain issues.

Comparable values for the transmittance have been achieved (Gardiner *et al.* 2009) for organosiloxane liquid crystals, but more remarkable is T 0.80-0.01 at λ_{max} (unknown) achieved (Cupelli *et al.* 2009) by using the liquid crystalline monomer 1,4-bis{4-[6-(acryloyloxy)hexyloxy]beznoylocy} benzene, which is known for its possibility to allow and keep a good homeotropic alignment of liquid crystals on ITO-covered substrates after polymerization. The values are achieved after colouring and bleaching times of respectively 2 and 0.5 minutes.

Similar to the EC devices, one has developed a liquid crystal device including an $a-Si_{1-x}C_x$:H n-i-p photovoltaic cell, but the device turns out to be relatively dark with transmittances below 0.31 (Chen & Lo 2009).

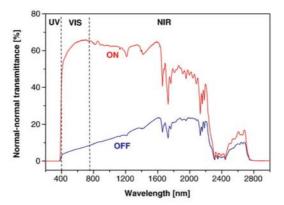


Fig.9. Normal-normal transmittance spectra of polymer dispersed liquid crystal laminated glass for an applied voltage of 50 VAc at 60 Hz in the ON state (Park & Hong 2009).

5. Electrophoretic or suspended-particle devices (SPD)

SP devicess are similar to LC devices in different ways: Both technologies were initially developed for displays meaning that they are relatively fast compared to other technologies and both rely on the electronic field to align the active elements to let light though undisturbed.

Electrophoretic of suspended particle (SP) windows is a film-based patented technology developed and licensed by *Research Frontiers Inc.* (New York, USA) and their licensees (Chakrapani *et al.* 2002). SPDs consist of 3 to 5 layers of which the active layer has adsorbing dipole needle-shaped or spherical particles, i.e. mostly polyhalide, suspended in an organic fluid or gel between two transparent conductors. The particles are random and light absorbing in the off state, but will align by application of an electric field causing an increase in transmittance. SPD devices have typical transmission ranges of 0.79-0.49 and 0.50-0.04, a switching time of 100 to 200 ms and require 65 to 220 V AC to operate.

Due to the patents on the technology, only little information has been found on recent developments of suspended particle devices (Vergaz et al. 2008).

6. Commercially available smart windows

The technology of electrochromism, liquid crystal switching and electrophoretic switching was discovered and made publicly in the 1970s and 1980s, but the progress has been slow. The glass industry has been trying for some decades, but up to recently no smart windows made it to the market. However, the market of smart windows is changing due to extensive energy regulations for buildings and the need for *alternative* solutions. In the last decades, many glass and coating manufacturers brought *smart glass* on the market for building and automotive purposes, based on EC, LC and SPD technologies. In order to control daylight and solar energy in buildings, it is important to know how current commercially available smart windows perform, which properties they exhibit and how reliable the products are. Answering these questions is the main aim in this work.

Before discussing the available products on the market today, it is important to look for which properties are actually desired for daylight and solar energy control in buildings.

6.1. Requirements and expectations

The required properties for smart windows for solar and energy applications have been expressed by Lampert (1989) (see Table 5) and surveys have recently been performed (Sottile 2002, 2005, 2007, 2008a, 2008b) of United States architects, LEED² accredited professionals and window manufacturers on the subject of switchable windows by *Research Frontiers Inc*.

The attitudes towards smart glass are strongly positive. Leading drivers are the potential for greater energy savings, a demand for sustainable building solutions and the need for lower lifetime operating costs of buildings, while also aesthetics, e.g. view preservation and furnishing protection, become more and more important. In general, energy efficient operation and high durability are desired, while operation using alternating current voltage is preferred above direct current voltage. Regarding the performance of the smart windows, the most desired properties are (*i*) integration with other coatings, e.g. low-e, (*ii*) glare reduction, (*iii*) consistent-looking tint changes regardless of window size, (*iv*) light control to any point between the dark and clear transparent state, (*v*) a high blockage of UV light, and (*vi*) fast switching speeds. It is the professionals opinion that a maximum size of 3 by 2 m^2 is desired and a median of $500 \text{ }/\text{m}^2$ is expressed as a maximal cost for both commercial and residential projects.

Although the awareness of smart windows is moderately strong on the commercial market, the knowledge of specific characteristics of switchable glass has been found limited. Lack of knowledge regarding the product category, uncertainties about the actual service life of smart windows and the perception that the material costs associated with switchable windows are excessively high have been found to be the primary inhibiting factors why architects have not yet applied smart windows. However, the outlook for smart windows is strong. It was projected (Freedonia 2006) that the dollar value of the smart window demand in the United States will reach $1.34 \cdot 10^9$ by 2015, i.e. a 250 % increase compared to 2005.

² LEED denotes Leadership in Energy and Environmental Design, where LEED Accredited Professionals indicate that they have passed the accreditation exam given by the Green Building Certification Institute of the United States Green Building Council (USGBC).

| | So | Solar transmission [-] | | | Solar reflection [-] | | Switching Voltage [V] | | Memory | Cycling Lifetime | Operating temperature | |
|---------------|---------------|------------------------|----------------|-----|-------------------------|---------------|--------------------------|-------------|--------|---------------------|--|-------------|
| Т | sol | T | vis | Т | nir | R | nir | voltage [V] | | [h] | Lifetime | temperature |
| bl. | col. | bl. | col. | bl. | col. | bl. | col. | Small | Large | | >10 ⁴ -10 ⁶ cycles | Unprotected |
| 0.50- 0.70 | 0.10- 0.20 | 0.50- 0.70 | ≤0.10 -0.20 | - | - | 0.10- 0.20 | ≥0.70 | 1-3 | 10-24 | 1-12 | 5-20 yrs | -30 to 70°C |

Table 5. Requirements for electrochromic windows in the bleached (bl.) and coloured (col.) state (Lampert 1989).

6.2. Transparent conductors

The most-used transparent conductor ITO is widely commercially available, but also the poly(3,4ethylenedioxythiophene) PEDOT and carbon nanotube CNT alternatives (see Ch.2) are yet limited available on the market.

Both Asahi glass (Yokohama, Japan) and präzisions glas & optik (Germany) have shown the capability to produce a large-area ITO glass of 1 m² with a sheet resistance of 1 Ω/\Box or lower and low haze. On the other hand, *Diamond Coatings* (United Kingdom) has shown the ability to produce commercial highly transparent ITO coatings with transmittances up to 0.95 in the visible spectrum for a sheet resistance of 10 to 20 Ω/\Box .

Transparent conductive PEDOT or PEDOT-based polymers have been recently introduced on the market by *H.C. Starck* (Germany) and *Agfa-Gevaert* (Belgium). The coatings have a transmittance around 0.80, but still a relatively high sheet resistance of 150 to 500 Ω/\Box . Also CNTs are yet commercially available, but only *Unidym* (California, USA) expresses the possibility as large-area transparent conductive layer for large-area energy and solar applications. However, no properties on transmittances and conductivities are expressed.

Because PEDOT and CNTs are already limited available on the market and their high potential for future applications, they seem the best basis for new sustainable smart windows. However, as long as their long-term stability have not yet been proven, commercially available smart windows keep on using the standard transparent conducting oxides as ITO and FTO. Additional information about various manufacturers of transparent conductors is found in Appendix A.

6.3. All-solid-state electrochromic windows

Although many manufacturers claim to have 'electrochromic smart windows', only three companies, i.e. *SAGE Electrochromics, EControl-Glas* and *Gesimat*, have been found by the authors of this state-of-theart review producing windows for possible exterior building glazing, which are truly based on electrochromics. An overview is given on the properties of EC windows on the market today and conclusions on the applicability of the commercial windows for daylight and solar energy control are stated. Besides these three companies which will be treated extensively, other smaller ones have to be mentioned: Also *Saint Gobain Sekurit* (France), *ChromoGenics* (Sweden) and *Gentex* (Michigan, USA) produce electrochromic glass on small scale, mainly for automotive applications, but nothing or little is known on their properties. Further information about various manufacturers of commercially available electrochromic windows and devices is found in Appendix B.

6.3.1. Properties of available all-solid-state electrochromic widows

The first company that provides EC windows on the market today is *SAGE Electrochromics* (New York, USA) which uses absorptive tungsten oxide as the electrochromic material. *SAGE* has been recognized worldwide for its electrochromic technology and has been referred to by many in the American construction community as 'the only one' suitable for the building window industry. So far, the company has the first and only commercially available electrochromic windows for exterior applications which passed ASTM E-2141-06, the standard American test methods for assessing the durability of absorptive electrochromic coatings on sealed insulating glass units.

The second company is *EControl-Glas* (Germany). This company has taken over the electrochromic activities of *Pilkington AG* (Suisse) and provides electrochromic glass for exterior building applications according to EN ISO 12543-4, the European standard test methods for the durability of laminated glass for building applications. According to literature, both manufacturers use a single WO₃-layer for the electrochromic properties of their windows.

A third manufacturer of EC glass has been found in *Gesimat* (Germany), which assembles EC windows conforming a slightly different process. A first difference may be found in the ion-conducting layer: An ion-conductive polyvinylbutyral (PVB) sheet is used, which is commonly used as a layer in safety glass and easily processed within the industry. A second difference may be found in its electrochromic layers. Where the previously mentioned manufacturers use a single tungsten oxide layer for its electrochromic properties, *Gesimat* applies two complementary layers, i.e. WO₃ and an unknown anodic EC. However, no information is found on the applicability of their products for building envelopes and their maximum sizes are smaller.

Properties of these commercially available windows are given in Table 6.

Table 6. Data for commercially available electrochromic windows for building applications found, showing maximum size, modulation range, the guaranteed number of colouring/bleaching cycles, the solar factor SF and the U-value of the entire window in $W/(m^2K)$.

| | Manufacturer | | Size [cm ²] | U | T _{sol} [-] | T _{vis} [-] | SF | cycles |
|----|-----------------------------|-----------------|-------------------------|------|----------------------|----------------------|-----------|----------------------|
| 1. | SAGE Electrochromics, Inc. | WO ₃ | 108 x 150 | 1.65 | 0.40-0.015 | 0.62-0.035 | 0.48-0.09 | 10 ⁵ |
| 2. | EControl-Glas GmbH & Co. KG | WO ₃ | 120 x 220 | 1.1 | 0.50-0.15 | - | 0.36-0.12 | 10 year guarantee |
| | | | | 0.5 | 0.45-0.14 | - | 0.30-0.10 | - |
| 3. | Gesimat GmbH V | VO3 & CE | 80 x 120 | - | 0.52-0.06 | 0.75-0.08 | - | 10 year guarantee |

We may now compare the properties of the commercially available EC windows (Table 6) with the previously stated requirements or desired properties (Table 5):

- *i.* Both *SAGE* and *EControl-Glas* show the capability of producing large-area windows of respectively 1.6 and 2.6 m², but can not reach the previously expressed desired dimension of 2 by 3 m².
- *ii.* All EC windows operate at 5 V DC and have a low power consumption of 0.5 Wh/m² or lower, making them suitable for working in symbiosis with photovoltaic devices, but more difficult to integrate in the electric network of a building.
- *iii.* A lifetime of 10^5 cycles and 30 years has been expressed within the range of -30 to 60°C by *SAGE*, which conforms the desired properties by Lampert (1989). No durability properties are found for the two other manufacturers, but both *SAGE* and *EControl-Glas* serve a 10 year guarantee on their windows.
- *iv.* Eight different types of electrochromic windows from *SAGE*, *EControl-glas* and *Gesimat* are so far found to be available on the market, of which a summary of the best windows is expressed in Table 6. Compared to the desired properties as expressed in Table 5, a few conclusions can be made. Firstly, the transmittance in the visible spectrum for the best performing windows of *SAGE* and *Gesimat* are satisfying the requirements (see Fig.10), while the other products (of *SAGE* and *Gesimat*) are rather dark with a transmittance between 0.48 and 0.35 in the bleached state. No T_{vis} values are found for EControl-Glas. Secondly, the same can be said about the transmittance in the complete solar spectrum: The transmittance for the coloured state are low enough with values between 0.15 and 0.01, but the transmittance for the bleached state does not exceed 0.52 for all available windows. A possible reason here is the incorporation of a low-e coating. In overall, the electrochromic properties of the *standard* available windows of both *SAGE* and *EControl-glas* seem comparable: All have a range ΔT_{sol} between 0.35 and 0.40 which is far from the best-performing EC windows found in literature with a ΔT_{sol} of 0.68 and a ΔT_{vis} of 0.74, while the electrochromic properties of the shigher modulation ranges due to its two active EC layers.
- v. EControl-Glas achieves low U-values of 1.1 and 0.5 W/(m²K) by using an argon-filled cavity or triple glazing. On the other hand, SAGE only provides windows with a thermal U-value of 1.65 W/(m²K), whereas a value of 1.1 W/(m²K) has become standard in new European building projects.

To determine which manufacturer provides the best electrochromic windows is not possible because this strongly depends on the goals stated for implementing electrochromic windows in the actual building. *SAGE Electrochromics* is widely known for its electrochromic windows, while *EControl-Glas* has shown the capability of combining the EC properties with low U-values and manufacturing larger windows and *Gesimat* has shown the competence of manufacturing highly contrasting windows. Improvements on scale and higher transmittances for the commercial windows in the bleached state are desired, but the overall conclusion may be clear: One has shown the possibility to produce large-area electrochromic windows according to the standards for exterior building glazing with a good durability and EC properties.

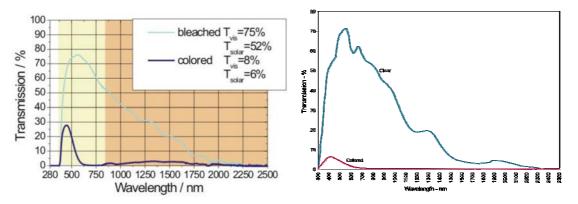


Fig.10. Transmittance spectra of commercial products of *Gesimat* (Gesimat 2009) [left] and of *SAGE Electrochromics* (Sbar 2009) [right].

6.3.2. Aesthetic and energetic consequences of available all-solid-state electrochromic windows

A field study has been performed on large-area commercial electrochromic windows of *SAGE* (Table 6) by the *Lawrence Berkeley National Laboratory* (California, USA) (Lee *et al.* 2002, 2004, 2005, 2006a, 2006b, 2006c; Lee & DiBartolomeo 2002; Lee & Tavil 2007; Carmody *et al.* 2004; Clear *et al.* 2005) of which the final results have been published by Lee *et al.* (2006b). These field tests, together with simulations, allowed the quantification of the EC window performances for realistic office conditions. The conclusions of the field study can be recapitulated as follows:

- *i.* Switching from fully coloured to fully bleached takes 6 to 7 minutes at temperatures above 10°C for windows of 0.46 by 0.89 m², while switching times between 40 and 85 minutes have been noted at colder temperatures and at low solar irradiance. These values are high, especially for low temperatures, and faster switching speeds are desired. Also, the switching range decreased over the 2.5-year installed period.
- *ii.* Controlling the commercial EC window wall to maximize daylight and energy efficiency resulted in a *high* average daily lighting energy saving of 44 % compared to a reference case with fully lowered blinds and without daylight-controlled electric lighting. However, the values are much lower, i.e. 26 and 10 % if well-tuned daylighting control is applied as reference case and if the EC window is controlled to meet visual comfort, respectively. Controlling the commercial EC window wall for glare *hardly* reduced the average daily cooling loads due to solar heat gains, i.e. 8 and 3 % respectively for a reference window without and with fully lowered blinds. Even more, using a splitfaçade EC window raised the average cooling loads due to solar heat gains by 11 % compared to a shaded reference case.
- *iii.* The EC system provides potentially large savings in electric demand for perimeter zones on warm days in hot climates: the windows *strongly* reduced peak cooling loads, i.e. by 26 and 19 % respectively for a reference window without and with fully lowered blinds. However, much lower impacts will be noticed in cooler climates, in built-up urban areas (casting shadows) or for small windows.

According to the above studies, achieving maximum energy reduction via electrochromic windows requires controlling the window and lighting systems in order to minimize lighting energy rather than to reduce solar heat gains, primarily because the coefficient of performance of conventional heating, ventilating and air conditioning (HVAC) systems shows little daily variation. However, the estimated energy impacts are highly dependent on the assumed reference case and the actual EC window performance properties, and more long-term studies are needed on the human behaviour factor.

6.4. Gasochromic windows

The transmittance modulation of prototype gasochromic windows exceed these of most all-solid-state electrochromic windows. A pilot production plant for windows up to 1.5 by 2.0 m² has been built by *The Fraunhofer Institute for Solar Energy Systems and Interpane* (Germany) where transmittances T_{sol} of 0.76-0.05 and T_{vis} of 0.77-0.06 have been achieved, but no commercially available gasochromic windows have been found.

6.5. Liquid crystal smart windows

Liquid crystal devices are commercial widely available for large-area applications. An overview is given in Appendix B on the most-known manufacturers of LC windows (see also Table 7), but many more manufacturers are on the market today.

Commercial LC windows have been found stable for temperatures between 0 and 60°C and large-area windows of up to 12 m² are on the market, but long-term UV stability remains an issue. However, the resulting modulation ranges seem less favourable for energy related applications in building envelopes. Average modulation ranges are 0.02 for both ΔT_{vis} and ΔT_{sol} . The main modulation by switching LC windows is obtained in hazing the light transmission. The haze coefficient switches from about 0.90 to 0.08, but the haze coefficient stays relatively high in the transparent mode (i.e. less clear). Two manufacturers, i.e. Nippon Sheet Glass Corporation (Japan) and Innovative Glass Corporation (New York, USA), have higher modulation ranges ΔT_{vis} of 0.57 and 0.21, respectively.

All available LC windows operate between 65 and 230 V AC, but constant power is necessary in the clear state resulting in a power consumption of 3.5 up to 15.5 W/m² in contrast to electrochromic windows where power only is necessary during switching.

As a result of this, liquid crystal devices are commonly only applied in buildings for aesthetic or privacy applications instead of solar energy control.

Table 7. Data for commercially available LC-based smart windows for building applications found, showing maximum size, modulation range, the guaranteed number of colouring/bleaching cycles, the solar factor SF and the U-value of the entire window in $W/(m^2K)$.

| | Manufacturer | Size [cm ²] | U | T _{sol} [-] | T _{vis} [-] | SF | cycles |
|----|--|-------------------------|-----|----------------------|----------------------|----|-----------------|
| 1. | Typical values, e.g. SmartGlass, DreamGlass and SGG. | 100 x 280 | - | ΔT 0.02 | ΔT 0.02 | - | 10 ⁶ |
| 2. | Nippon Sheet Glass Co., Ltd. | 180 x 275 | - | - | 0.69-0.12 | - | - |
| 3. | Innovative Glass Corporation | 260 x 488 | 1.6 | - | 0.77-0.56 | - | - |

6.6. Suspended-particle smart windows

The market on suspended-particle (SP) based windows is patented technology and completely licensed by Research Frontiers Inc. (New York, USA) and their licensees. An overview is given on the properties of SP windows on the market today and conclusions on the applicability of the commercial windows for daylight and solar energy control are stated. Additional information about various manufacturers of commercially available suspended particle-based smart windows and devices is found in Appendix B.

6.6.1. Properties of available SP windows

Many commercial SP windows are available today from different manufacturers with sizes up to 2.6 by 4.9 m², but all have a similar transmittance modulation with a T_{vis} of 0.50-0.04 and stability for more than 10⁶ cycles between -20 to 65°C (see e.g. Table 8). Darker windows are available, but it is questioned whether this is favourable with the already low maximum transmittance of 0.50. Similar to LC windows, all available SP windows operate between 65 to 220 V AC, where a constant power is necessary to maintain the clear state, resulting in a power consumption of 1.9 up to 16 W/m^2 in contrast to electrochromic windows where power only is necessary during switching.

One exception to the relatively dark windows may be noticed: American Glass Products Company (Tennessee, USA) provides windows with a T_{vis} of 0.79-0.49, but the company mainly provides automotive glazing and no exterior building glazing products have been found.

Table 8. Data for commercially available SP-based smart windows for building applications found, showing maximum size, modulation range, the guaranteed number of colouring/bleaching cycles, the solar factor SF and the U-value of the entire window in $W/(m^2K)$.

| | Manufacturer | Size [cm ²] | U | T _{sol} [-] | T _{vis} [-] | SF | cycles |
|----|---|-------------------------|---|----------------------|----------------------|-----------|-----------------|
| 1. | Typical values, e.g. SmartGlass, American Glass Products, Pleotint and Innovative Glass Corporation. | 100 x 280 | - | 0.50-0.04 | 0.35-0.18 | 0.50-0.30 | 10 ⁶ |
| 2. | American Glass Products Company | 110 x (-) | - | - | 0.79-0.49 | - | 105 |

6.6.2. Applicability of available SP windows

A commercial 0.28 by 0.22 m² suspended-particle window of Cricursa Cristales Curvados (Spain) has been tested on the applicability as smart window for building purposes (Vergaz et al. 2008). Here, the response times have been found much shorter, i.e. between 2 and 3 seconds, compared to the longer switching times in EC windows. However, two major concerns are expressed regarding possible wide-spread building applications:

- *i.* The device could only be cycled for less then 1 000 switches before breakdown, due to stresses caused by abrupt changes in the applied voltage, which is significantly poorer than expected by the information given by the company.
- *ii.* The optical direct transmittance in the clear state is poor, i.e. below 0.25.

Conclusion of the study stated that future research should focus on new materials and manufacturing processes to improve cyclability and obtain better transmittance ranges.

7. Conclusions

Electrochromic and electrophoretic or suspended-particle windows seem highly promising for dynamic daylight and solar energy applications in buildings based on the achieved transmittance modulation ranges. The transmittances in the solar spectrum, the guaranteed number of cycles and the maximum window sizes are similar for the commercial products of both technologies. The maximum transmittance as well as the modulation range in the visible spectrum are *much* higher for electrochromic windows, though. On the other hand, the transmittance modulation has been found poor for commercial liquid crystal windows. In addition, the liquid crystal windows have been found instable for UV radiation and as a result inappropriate for long-term exterior building applications. Liquid crystal and suspended-particle windows share the same disadvantages: Both need an electric field to be maintained as long as the transparent mode of the glass is required, resulting in a higher energy consumption compared to electrochromic windows which normally only require an electric field during switching.

Currently, based on this literature survey, electrochromic windows seem to be the most promising stateof-the-art technology for daylight and solar energy purposes. The reliability of the current commercially available windows has been proven, their properties are within expectations and room for improvements has been demonstrated in literature. The windows have been found to be able to reduce up to 26 % of lighting energy compared to well-tuned daylighting control by blinds, and around 20 % of the peak cooling loads in hot climates as California (USA). However, little is known about their efficiency in colder, e.g. Nordic, climates.

Gasochromic windows are recently being developed and show promising results. Due to its simple device structure and the absence of transparent conductors, very high transmittance modulation ranges compared to the short research period have been achieved. This may also mean that future commercial gasochromic windows may become an economically attractive high performance alternative for current smart window technologies. However, negative aspects such as the use of gas and a limited available number of cycles must be mentioned.

Acknowledgements

This work has been supported by the Research Council of Norway, AF Gruppen, Glava, Hunton Fiber as, Icopal, Isola, Jackon, maxit, Moelven ByggModul, Rambøll, Skanska, Statsbygg and the Norwegian Roofing Research Association (TPF) through the research project "Robust Envelope Construction Details for Buildings of the 21st Century" (ROBUST).

References

- Agnihotry, S.A., Singh, P., Joshi, A.G., Singh, D.P., Sood, K.N. & Shivaprasad, K.N. (2006). Electrodeposited Prussian blue films: Annealing effect. *Electrochimica Acta* **51**, 4291-4301.
- American Glass Products (2009). Retrieved April 16, 2009, from www.agpglass.com .
- Anders, A., Slack, J.L. & Richardson, T.J. (2008). Electrochromically switched, gas-reservoir metal hydride devices with application to energy-efficient windows. *Thin solid films* **517**, 1021-1026.
- Avendaño, E., Azens, A., Niklasson, G.A. & Graqvist, C.G. (2004). Electrochromism in nickel oxide thin films containing Mg, Al, Si, V, Zr, Nb, Ag or Ta. *Solar Energy Materials & Solar Cells* 84, 337-350.
- Avendaño, E., Berggren, L., Niklasson, G.A., Granqvist, C.G. & Azens, A. (2006). Electrochromic materials and devices: Brief survey and new data on optical absorption in tungsten oxide and nickel oxide films. *Thin Solid Films* **496**, 30-36.
- Avendaño, E., Azens, A., Niklasson, G.A. & Granqvist, C.G. (2007). Sputter deposited electrochromic films and devices based on these: Progress on nickel-oxide-based films. *Materials Science and Engineering B* 138, 112-117.
- Azens, A., Kullman, L., Vaivars, G., Nordberg, H. & Granqvist, C.G. (1998). Sputter-deposited nickel oxide for electrochromic applications. *Solid State Ionics* 113-115, 449-456.
- Backholm, J., Azens, A. & Niklasson, G.A. (2006). Electrochemical and optical properties of sputter deposited Ir-Ta and Ir oxide thin films. *Solar Energy Materials & Solar Cells* **90**, 414-421.
- Backholm, J., Avendaño, E., Azens, A., de M Azevedo, G., Coronel, E., Niklasson, G.A. & Granqvist, C.G. (2008). Solar Energy Materials & Solar Cells 92, 91-96.
- Backholm, J. & Niklasson, G.A. (2008). Optical properties of electrochromic iridium owide and iridiumtantalum oxide thin films in different colouration states. *Solar Energy Materials & Solar Cells* 92, 1388-1392.
- Bange, K. (1999). Colouration of tungsten oxide films: A model for optically active coatings. Solar Energy Materials & Solar Cells 58, 1-131.
- Bao, S., Yamada, Y., Okada, M. & Yoshimura, K. (2007a). The effect of polymer coating on switching behaviour and cycling durability of Pd/Mg-Ni thin films. *Applied Surface Science* **253**, 6268-6272.
- Bao, S., Tajima, K., Yamada, Y., Okada, M. & Yoshimura, K. (2007b). Color-neutral switchable mirror based on magnesium-titanium thin films. *Applied Physics A* 87, 621-624.
- Bao, S., Tajima, K., Yamada, Y., Okada, M. & Yoshimura, K. (2008a). Metal buffer layer inserted switchable mirrors. Solar Energy Materials & Solar Cells 92, 216-223.
- Bao, S., Tajima, K., Yamada, Y., Okada, M. & Yoshimura, K. (2008b). Magnesium-titanium alloy switchable mirrors. *Solar Energy Materials & Solar Cells* **92**, 224-227.
- Bechinger, C. & Gregg, B.A. (1998). Development of a new self-powered electrochromic device for light modulation without external power supply. *Solar Energy Materials & Solar Cells* 54, 405-410.
- Benson, D., Crandall, R., Deb, S.K. & Stone, J.L. (1995). Stand-alone photovoltaic powered electrochromic windows. US Patent 5.384.653, January 24, 1995.
- Bullock, J.N., Bechinger, C., Benson, D.K. & Branz, H.M. (1996). Semi-Transparant a-SiC:H solar cells for self-powered photovoltaic-electrochromic devices. *Journal of Non-Crystalline Solids* 198-200, 1163-1167.
- Chakrapani, S., Slovak, S.M., Saxe, R.L. & Fanning, B. (2002). *Research Frontiers US Patent* 65416827 - SPD Films and light valves comprising same.
- Chromogenics (2009). Retrieved April 16, 2009, from www.chromgenics.se .
- Cricursa Cristales Curvados (2009). Retrieved April 16, 2009, from www.cricursa.com .
- Cupelli, D., Nicoletta, F.P., Manfredi, S., De Filpo, G. & Chidichimo, G. (2009). Electrically switchable chromogenic materials for external glazing. *Solar Energy Materials & Solar Cells* **93**, 329-333.
- Chen, K.C., Chen, F.R. & Kai, J.-J. (2007). Electrochromic property of nano-composite Prussian Blue based thin film. *Electrochimica Acta* **52**, 3330-3335.
- Chen, C.-Y. & Lo, Y.-L. (2009). Integration of a-Si:H solar cell with novel twist nematic liquid crystal cell for adhustable brightness and enhanced power characteristics. *Solar Energy Materials & Solar Cells* doi:10.1016/j.solmat.2009.01.017.
- Deb, S.K., Lee, S.-H., Tracy, C.E., Pitts, J.R., Gregg, B.A. & Branz, H.M. (2001). Stand-alone photovoltaic-powered electrochromic smart window. *Electrochimica Acta* 46, 2125-2130.

- Deb, S.K. (2008). Opportunities and challenges in science and technology of WO₃ for electrochromic and related applications. *Solar Energy Materials & Solar Cells* **92**, 245-258.
- Deepa, M., Ahmad, S., Sood, K.N., Alam, J., Ahmad, S. & Srivastava, A.K. (2007). Electrochromic properties of polyaniline thin film nanostructures derived from solutions of ionic liquid/polyethylene glycol. *Electrohimica Acta* 52, 7453-7463.
- Doane, J.W., Chidichimo, G. & Vaz, N.A. (1987). Light modulating material comprising a liquid dispersion in a plastic matrix. US Patent 4688900.
- Dreamglass (2009). Retrieved April 16, 2009, from www.dreamglass.es.
- Dresselhaus, M.S., Dresselhaus, G., Charlier, J.C. & Hernández, E. (2004). Electronic, thermal and mechanical properties of carbon nanotubes. *Phylosophical Transaction of the Royal Society A* **362**, 2065-2098.
- EControl-Glas (2009). Retrieved April 16, 2009, from www.econtrol-glas.de.
- Fergason, J.L. (1984). Encapsulated liquid crystal and method. US Patent 4435047.
- The Freedonia Group (2006). Advanced flat glass to 2010.
- Gao, W., Lee, S.H., Bullock, J., Xy, Y., Benson, D.K., Morrison, S. & Branz, H.M. (1999). First a-SiC:H photovoltaic-powered monolithic tandem electrochromic smart window device. *Solar Energy Materials & Solar Cells* 59, 243-254.
- Gao, W., Liu, P., Crandall, R.S., Lee, S.H., Benson, D.K. & Branz, H.M. (2000). Approaches for largearea a-SiC:H photovoltaic-powered electrochromic window coatings. *Journal of Non-Crystalline Solids* 266-269, 1140-1144.
- Garcia-Miquel, J.L., Zhang, Q., Allen, S.J., Rougier, A., Blyr, A., Dabies, H.O., Jones, A.C., Leedham, T.J., Williams, P.A. & Impey, S.A. (2003). Nickel oxide sol-gel films from nickel diacetate for electrochromic applications. *Thin Solid Films* 424, 165-170.
- Gardiner, D.J., Morris, S.M. & Coles, H.J. (2009). High-efficiency multistable switchable glazing using smectic A liquid crystals. *Solar Energy Materials & Solar Cells* **93**, 301-306.
- Gentex (2009). Retrieved April 16, 2009, from www.gentex.com.
- Georg, A., Graf, W., Scheiger, D., Wittwer, V., Nitz, P. & Wilson, H.R. (1998). Switchable Glazing with a Large Dynamic Range in Total Solar Energy Transmittance (TSET). *Solar Energy* **62**(3), 215-228.
- Georg, A., Graf, W., Neumann, R. & Wittwer, V. (2000a). Stability of gasochromic WO₃ films. *Solar Energy Materials and Solar Cells* 63, 165-176.
- Georg, A., Graf, W., Neumann, R. & Wittwer, V. (2000b). Mechanism of the gasochromic colouration of porous WO₃ films. *Solid State Ionics* **127**, 319-328.
- Georg, A., Graf, W. & Wittwer, V. (2001a). The gasochromic colouration of sputtered WO₃ films with a low water content. *Electrochimica Acta* **46**, 2001-2005.
- Georg, A., Graf, W., Neumann, R. & Wittwer, V. (2001b). The role of water in gasochromic WO₃ films. *Thin Solid Films* **384**, 269-275.
- Georg, A., Schweiger, D., Graf, W. & Wittwer, V. (2002). The dependence of the chemical potential of WO₃ films on hydrogen insertion. *Solar Energy Materials & Solar Cells* **70**, 437-446.
- Georg, A., George, A., Graf, W. & Wittwer, V. (2008). Switchable windows with tungsten oxide. *Vacuum* **82**, 730-735.
- Gesimat (2009). Retrieved April 14, 2009, from www.gesimat.de .
- Goldner, R.B., Haas, T.E., Seward, G., Wong, K.K., Norton, P, Foley, G., Berera, G., Wei, G., Schulz, S. & Chapman, R. (1988). Thin Film Solid State Ionic Materials for Electrochromic Smart Window Glass. *Solid State Ionics* 28-30, 1715-1721.
- Granqvist, C.G. (1995). Handbook of Inorganic electrochromic Materials. Amsterdam: Elsevier.
- Granqvist, C.G., Azens, A., Hjelm, A., Kullman, L., Niklasson, G.A., Rönnow, D., Mattson, M.S., Veszelei, M. & Vaivars, G. (1998). Recent advances in electrochromics for smart window applications. *Solar Energy* 63(4), 199-216.
- Granqvist, C.G. (2000). Electrochromic tungsten oxide films: Review of progress 1993-1998. Solar Energy Materials & Solar Cells **60**, 201-262.
- Granqvist, C.G., Avendaño, E. & Azens, A. (2003). Electrochromic coatings and devices: survey of some recent advances. *Thin Solid Films* **442**, 201-211.
- Granqvist, C.G. (2007). Transparent conductors as solar energy materials: A panoramic review. *Solar Energy Materials and Solar Cells* **91**, 1529-1598.

- Granqvist, C.G. (2008). Oxide Electrochromics: Why, how and whither. *Solar Energy Materials & Solar Cells* **92**, 203-208.
- Groenendaal, L.B., Jonas, F., Freitag, D., Pielartzik, H. & Reynolds, J.R. (2000). Poly(3,4ethylenedioxythiophene) and Its Derivates: Past, Present and Future. *Advanced Materials* **12**(7), 481-494.
- Groenendaal, J.B., Zotti, G. & Jonas, F. (2001). Optical, conductive and magnetic properties of electrochemically prepared alkalyted poly(3,4- ethylenedioxythiophene)s. *Synthetic Metals* **118**, 105-109.
- Hauch, A., Georg, A., Baumgärter, S., Opara-Krašovec, U. & Orel, B. (2001). New photoelectrochromic device. *Electrochimica Acta* 46, 2131-2136.
- Hayashi, K., Matsuishi, S., Kamiya, T., Hirano, M. & Hosono, H. (2002). Light-induced conversion of an insulating refractory oxide into a persistent electronic conductor [abstract]. *Nature* **419**, 462-65.
- Heusing, S., Sun, D.-L., Otero-Anaya, J. & Aegerter, M.A. (2006). Grey, brown and blue coloring sol-gel electrochromic devices. *Thin Solid Films* **502**, 240-245.
- Ho, K.C. (1999). Cycling and at-rest stabilities of a complementary electrochromic device based on tungsten oxide and Prussian blue thin films. *Electrochimica Acta* 44, 3227-3235.
- Huang, L.-M., Chen, C.-H. & Wen, T.-C. (2006). Development and characterization of flexible electrochromic devices based on polyaniline and poly(3,4- ethylenedioxythiophene)-poly(styrene sulfonic acid). *Electrochimica Acta* **51**, 5858-5863.
- Huang, H., Lu, S.X., Zhang, W.K., Gan, Y.P., Wang, C.T., Yu, L. & Tao, X.Y. (2009). Photoelectrochromic properties of NiO films deposited on a N-doped TiO₂ photocatalytical layer. Journal of Physics and Chemistry Solids, doi:10.1016/j.jpcs.2009.03.002.
- Innovative Glass (2009). Retrieved April 16, 2009, from www.innovativeglasscorp.com .
- Jelle, B.P., Hagen, G. & Nødland, S. (1993). Transmission spectra of an electrochromic window consisting of polyaniline, Prussian blue and tungsten oxide. *Electrochimica Acta* **38**, 1497-1500.
- Jelle, B.P. & Hagen, G. (1993). Transmission spectra of an electrochromic window based on polyaniline, Prussian blue and tungsten oxide. *Journal of Electrochemical Society* **140**, 3560-3564.
- Jelle, B.P. & Hagen, G. (1994). Solar modulation in an electrochromic window using polyaniline, Prussian blue and tungsten oxide. In: Ho, K.-C. & MacArthur, A. (eds.), proceedings of the 2nd Symposium on Electrochromic Materials Vol.2 (pp.324-338), The electrochemical society, Pennington, NJ.
- Jelle, B.P., Hagen, G. & Birketveit, Ø.(1998). Transmission properties for individual electrochromic layers in solid state devices based on polyaniline, Prussian blue and tungsten oxide. *Journal of Applied Electrochemistry* 58, 483-489.
- Jelle, B.P. & Hagen, G. (1998). Electrochemical multilayer deposition of polyaniline and Prussian Blue and their application in solid state electrochromic windows. *Journal of Applied Electrochemistry* **58**, 1061-1065.
- Jelle, B.P. & Hagen, G. (1999). Performance of an electrochromic window based on polyaniline, Prussian blue and tungsten oxide. *Solar Energy Materials & Solar Cells* **58**, 277-286.
- Jiang, F., Zheng, T. & Yang, Y. (2008). Preparation and electrochromic properties of tungsten oxide and iridium oxide porous films. *Journal of Non-Crystalline Solids* **354**, 1290-1293.
- Karlsson, J. & Roos, A; (2000). Angle-resolved optical characterisation of an electrochromic device. *Solar Energy* **68**(6), 493-497.
- Kerr, M.J. & Cuevas, A. (2004). Generalized analysis of the illumination intensity vs. open-circuit voltage of solar cells. *Solar Energy* 76, 263-267.
- Ko, H.C., Kang, M., Moon, B. & Lee, H. (2004). Enhancement of electrochromic contrast of poly(3,4ethylenedioxythiophene) by incorporating a pendant viologen. *Advanced Materials* **16**(19), 1712-1716.
- Kullman, L., Azens, A., Vaivars, G. & Granqvist, C.G. (2000). Electrochromic devices incorporating Cr oxide and Ni oxide films: a comparison. *Solar Energy* 68(6), 517-522.
- Lampert, C.M. (1989). In: Failure and degradation modes in selected solar materials: a review (pp.19, 30-46, 75-77, A1-A8). Prepared for The International Energy Agency, Solar heating and cooling program, Task 10: Solar Materials R&D, May 1989.
- Lampert, C.M. (1998). Smart switchable glazing for solar energy and daylight control. *Solar Energy Materials and Solar Cells* **52**, 207-221.
- Lampert, C.M. (2004). Chromogenic smart materials. Materialstoday 3, 28-35.

- Lechner, R. & Thomas, L.K. (1998). All solid state electrochromic devices on glass and polymeric foils. *Solar Energy Materials & Solar Cells* 54, 139-146.
- Lee, E.S. & DiBartolomeo, D.L. (2002). Application issues for large-area electrochromic windows in commercial buildings. *Solar Energy Materials & Solar Cells* **71**, 465-491.
- Lee, E.S., Selkowitz, S.E., Levi, M.S., Blanc, S.L., McConahey, E., McClintock, M., Hakkarainen, P., Sbar, N.L. & Myser, M.P. (2002). Active Load Management with Advanced Window Wall Systems: research and Industry Perspectives. In: proceedings of the ACEEE 2002 Summer Study on Energy Efficiency in Buildings: Teaming for Effiency, Lawrence Berkeley National Laboratory, Washington D.C., August 18-23, 2002.
- Lee, E.S., Yazdanian, M. & Selkowitz, S.E. (2004). *The Energy-Savings Potential of Electrochromic Windows in the U.S. Commercial Buildings Sector*. LBNL-54966 Lawrence Berkeley National Laboratory, Berkeley.
- Lee, E.S., DiBartolomeo, D.L. & Selkowitz, S.E. (2005). Daylighting control performance of a thin-film ceramic electrochromic window: Field study results. *Energy and Buildings* **38**, 30-44.
- Lee, E.S., DiBartolomeo, D.L., Klems, J.H., Yazdanian, M. & Selkowitz, S.E. (2006a). Monitored energy Performance of Electrochromic Windows Controlled for Daylight and Visual Comfort. In: proceedings of ASHRAE 2006 Summer meeting, Quebec City, Canada, June 24-28, 2006.
- Lee, E.S., Selkowitz, S.E., Clear, R.D., DiBartolomeo, D.L., Klems, J.H., Fernandes, L.L., Ward, G.J., Inkarojrit, V. & Yazdanian, M. (2006b). A Design Guide for Early-Market electrochromic Windows. LBNL-59950 Lawrence Berkeley National Laboratory, Berkeley.
- Lee, E.S., Selkowitz, S.E., Clear, R.D., DiBartolomeo, D.L., Klems, J.H., Fernandes, L.L., Ward, G.J., Inkarojrit, V. & Yazdanian, M. (2006c). Advancement of Electrochromic Windows. California Energy Comission, PIER. Publication number CEC-500-2006-052.
- Lee, E.S. & Tavil, A. (2007). An assessment of the visual comfort and energy performance of electrochromic windows with overhangs. *Building and Environment* **42**, 2439-2449.
- Li, H., Xie, K., Pan, Y., Yao, M. & Xin, C. (2009). Variable emissivity infrared electrochromic device based on polyaniline conducting polymer. *Synthetic Metals*, doi:10.1016/j.synthmet.2009.02.028.
- Liu, H., Zheng, W., Yan, X. & Feng, B. (2008). Studies on electrochromic properties of nickel oxide thin films prepared by reactive sputtering. *Journal of Alloys and Compounds* **462**, 356-361.
- Lock, J.P., Luthkenhaus, J.L., Zacharia, N.S., Im, S.G., Hammond, P.T. & Gleason, K.K. (2007). Electrochemical investigation of PEDOT films deposited via CVD for electrochromic applications. *Synthetic Metals* 157, 894-898.
- Lou, X., Zhao, X., Feng, J. & Zhou, X. (2009). Electrochromic properties of Al doped B-substituted NiO films prepared by sol-gel. *Progress in Organic Coatings* 64, 300-303.
- Maček, M., Orel, B. & Opara-Krašovec, U. (1997). The effect of lithiation on the electrochromism of solgel derived niobium oxide films. *Journal of Electrochemical Society* **144**(9), 3002-3010.
- Marcel, C. & Tarascon, J.-M. (2001). An all-plastic WO₃.H₂O/polyaniline electrochromic device. Solid State Ionics 143, 89-101.
- Michalak, F., von Rottkay, K., Richardson, T., Slack, J. & Rubin, M. (1999). Electrochromic lithium nickel oxide thin films by RF-sputtering from a LiNiO₂ target. *Electrochimica Acta* 44, 3085-3092.
- Mujawar, S.H., Inamdar, A.I., Patil, S.B. & Patil, P.S. (2006). Electrochromic properties of spraydeposited niobium oxide thin films. *Solid State Ionics* **177**, 3333-3338.
- Mujawar, S.H., Inamdar, A.I., Betty, C.A., Ganesan, V. & Patil. P.S. (2007). Effect of post annealing treatment on electrochromic properties of spray deposited niobium oxide thin films. *Electrochimica Acta* 52, 4899-4906.
- NanoMarkets (2009). Indium Tin oxide and Alternative Transparent Conductors Markets.
- Nippon Sheet Glass (2009). Retrieved April 16, 2009, from www.nsg.co.jp/en/.
- Nishio, K., Watanabe, Y. & Tsuchiya, T. (1999). Preparation and properties of electrochromic iridium oxide thin film by sol-gel process. *Thin Solid Films* **350**, 96-100.
- O'Brien, N.A., Gordon, J., Mathew, H. & Hichwa, B.P. (1999). Electrochromic coatings applications and manufacturing issues. *Thin Solid Films* **345**, 312-318.
- Okumu, J., Koerfer, F., Salinga, C. & Wuttig, M. (2004). In situ measurements of thickness changes and mechanical stress upon gasochromic switching of thin MoO_x films. *Journal of Applied Physics* **95**, 7632-7636.
- Opara-Krašovec, U., Orel, B., Georg, A. & Wittwer, V. (2000). The gasochromic properties of sol-gel WO₃ films with sputtered Pt catalyst. *Solar Energy* **68**(6), 541-551.

- Opara-Krašovec, U., Ješe, R., Orel, B., Grdadolnik, J. & Dra ič, G. (2002). Structural, vibrational and gasochromic properties of porous WO₃ films templated with a Sol-Gel Organic-Inorganic Hybrid. *Monatshefte für Chemie* **133**(8), 1115-1133.
- Orel, B., Grošelj, N., Opara-Krašovec, U., Gabršček, M. Bukovec, P. & Reisfeld, R. (1998). Gasochromic effect of palladium doped peroxypolytungstic acid films prepared by sol-gel route. *Sensors and Actuators B* **50**, 234-245.
- Orel, B., Opara-Krašovec, U., Maček, M., Švegl, F. & Lavrenčič Štangar, U. (1999). Comparative studies of "all sol-gel" electrochromic devices with optically passive counter-electrode films, ormolyte Li⁺ ion-conductor and WO₃ or Nb₂O₅ electrochromic film. *Solar Energy Materials & Solar Cells* **56**, 343-373.
- Orel, B., Grošelj, N., Opara-Krašovec, U., Ješe, R. & Georg, A. (2002). IR Spectroscopic investigations of gasochromic and electrochromic sol-gel-derived peroxotungstic acid/ormosil composite and crystalline WO₃ films. Journal of Sol-Gel-Science and Technology 24(1), 5-22.
- Park, S. & Hong, J.W. (2009). Polymer dispersed liquid crystal film for variable-transparancy glazing. *Thin Solid Films* **517**, 3183-3186.
- Pehlivan, E., Tepehan, F.Z. & Tepehan, G.G. (2003). Comparison of optical, structural and electrochromic properties of undoped and WO₃-doped Nb₂O₅ thin films. *Solid State Ionics* **165**, 105-110.
- Pehlivan, E., Tepehan, F.Z. & Tepehan, G.G. (2005). Effect of TiO2 mixtures on the optical, structural and electrochromic properties of Nb₂O₅ thin films. *Solar Energy Materials & Solar Cells* **87**, 317-322.
- Penin, N., Rougier, A., Laffont, L., Poizot, P. & Tarascon, J.-M. (2006). Improved cyclability by tungsten addition in electrochromic NiO thin films. *Solar Energy Materials & Solar Cells* **90**, 422-433.
- Penissi, A., Simone, F., Barletta, G., DiMarco, G. & Lanza, M. (1999). Preliminary test of a large electrochromic window. *Electrochimica Acta* 44, 3237-3243.
- Pichot, F., Ferrere, S., Pitts, R.J. & Gregg, B.A. (2001). Flexible Solid-State Photoelectrochromic Windows. *Journal of Electrochemical Society* 146, 4324-4326.
- Pleotint (2009). Retrieved April 16, 2009, from www.pleotint.com .
- Pozo-Gonzalo, C., Mecerreyes, D., Pomposo, J.A., Salsamendi, M., Marcilla, R., Grande, H., Vergaz, R., Barrios, D. & Sánchez-Pena, J.M. (2008). All-plastic electrochromic devices based on PEDOT as switchable optical attenuator in the near IR. *Solar Energy Materials & Solar Cells* 92, 101-106.
- Romero, R., Dalchiele, E.A., Martín, F., Leinen, D. & Ramos-Barrado, J.R. (2009). Electrochromic behaviour of Nb2O5 thin films with different morphologies obtained by spray pyrolysis. *Solar Energy Materials & Solar Cells* 93, 222-229.
- SAGE Electrochromics (2009). Retrieved April 16, 2009, from www.sage-ec.com .
- Saint Gobain Sekurit (2009). Retrieved April 16, 2009, from www.sekurit.com .
- Sbar, N.L. (2009). SAGE Electrochromics, Inc. The power to change. Presentation retrieved March 25, 2009 from Podbelski, L.
- Schlotter, P., Baur, G., Scmidt, R. & Weinberg, U. (1994). Laminated electrochromic device for smart windows. In: Wittwer, W. & Granqvist C.G. (eds.), *Optical Materials Technology for Energy Efficiency and Solar Energy Conversion XIII* (pp.351-362). doi: 10.1117/12.185378
- Schweiger, D., Georg, A., Graf, W. & Wittwer, V. (1998). Examination of the kinetics and performance of a catalytically switching (gasochromic) device. *Solar Energy Materials and Solar Cells* 54, 99-108.
- SGG (2009). Retrieved April 16, 2009, from www.sggprivalite.com.
- Shanak, H., Schmitt, H., Nowoczin, J. & Ehses, K.-H. (2005). Effect of O₂ partial pressure and thickness on the gasochromic properties of sputtered V₂O₅ films. *Journal of Material Science* **40**, 3467-3474.
- Simpson, J., Kirchmeyer, S., Reuter, K. & Starck, H.C. (2005). Advances and applications of inherently conductive polymer technologies based on poly(3,4ethylenedioxytiophene). In: proceedings of 19th International Vacuum Web Coating Conference, Myrtle Beach, October 16-20, 2005.
- Slack, J.L., Locke, J.C.W., Song, S.W., Ona, J. & Richardson, T.J. (2006). Metal hydride switchable mirrors: Factors influencing dynamic range and stability. *Solar Energy Materials & Solar Cells* 90, 485-490.
- Smartglass International (2009). Retrieved April 16, 2009, from www.smartglassinternational.com .
- Somani, P.R. & Radhakrishnan, S. (2002). Electrochromic materials and devices: present and future. *Materials Chemistry and Physics* **77**, 117-133.

- Sottile, G.M. (2002). Assessment of Attitudes and Expectations of Switchable Glass Among United States Window Manufacturers. In: 2002 Society of Vacuum Coaters (pp.163-169), 45th Annual Technical Conference proceedings.
- Sottile, G.M. (2005). 2004 Survey of United States architects on the subject of switchable glazings. *Materials Science and Engineering B* 199, 240-245.
- Sottile, G.M. (2007). 2007 Study of United States LEED Accredited Professionals on the Subject of Smart Glass. In: 2007 Society of Vacuum Coaters (pp.572-575), 50th Annual Technical Conference proceedings, Louisville, April 28 - May 3, 2007.
- Sottile, G.M. (2008a). 2008 Study of Architecture Professionals on the Subject of Smart Glass, Daylighting and Clean Technology. In: 2008 Society of Vacuum Coaters (pp.107-112), 51st Annual Technical Conference proceedings, Chicago, April 19-24, 2008.
- Sottile, G.M. (2008a). Cleantech Daylighting Using Smart Glass: A Survey of LEED[®] Accredited Professionals. In: 2008 Clean Technology Proceedings (pp.201-204), Boston, June 1-5, 2008.
- Tajima, K., Yamada, Y., Bao, S., Okada, M. & Yoshimura, K. (2008). All-solid-state switchable mirror on flexible sheet. Surface & Coatings Technology 202, 5633-5636.
- Topart, P. & Hourquebie, P. (1999). Infrared switching electroemissive devices based on highly conducting polymers. *Thin Solid Films* **352**, 243-248.
- Ulbricht, R., Lee, S.B., Jiang, X., Inoue, K., Zhang, M., Fang, S., Baugham, R.H. & Zakhidov, A.A. (2007). Transparent carbon nanotube sheets as 3D-charge collectors in organic solar cells. *Solar Energy Materials & Solar Cells* **91**, 416-419.
- USC (2009). Retrieved April 14, 2009, from www.usc.es/congresos/ecsoc/11/hall_fSMC/f002/pani.jpg.
- Vergaz, R., Sánchez-Pena, J.-M., Barrios, D., Vázquez, C. & Contreras-Lallana, P. (2008). Modelling and electro-optical testing of suspended particle devices. *Solar Energy Materials & Solar Cells* 92, 1483-1487.
- Vidales-Hurtado, M.A. & Mendoza-Galván, A. (2008). Electrochomism in nickel-oxide based thin films obtained by chemical bath deposition. *Solid State Ionics* **179**, 21065-2068.
- Wittwer, V., Datz, M., Ell, J., Georg, A., Graf, W. & Walze, G. (2004). Gaschromic windows. Solar Energy Materials & Solar Cells 84, 305-314.
- Wittwer, V., Graf, W. & Georg, E. (2001). Gaschromic Glazings with a Large Dynamic range in Total Solar Energy Transmittance. In: Glass Processing Days 2001, proceedings of the 7th International Glass Conference (pp.725-728), Tampere (Sweden), June 18-21, 2001.
- Xiong, S., Xiao, Y., Ma, J., Zhang, L. & Lu, X. (2007). Enhancement of Electrochromic Contrast by Tethering Conjugated Polymer Chains onto Polyhedral Oligomeric Silsesquioxane Nanocages. *Macromolecular Rapid Communications* 28, 281-285.
- Xiong, S., Jia, P., YiMya, K., Ma, J., Boey, F. & Lu, X. (2008). Star-like polyaniline prepared from octa(aminophenyl) silsesquioxane: Enhanced electrochromic contrast and electrochemical stability. *Electrochimica Acta* 53, 3523-3530.
- Yaacob, M.H., Breedon, M., Kalantar-zadeh, K. & Wlodarski, W. (2009). Absorption spectral response of nanotextured WO₃ thin films with Pt catalyst towards H₂. *Sensors and Actuators B* **137**, 115-120.
- Yatsimirskii, V.K., Lesnyak, V.V., Gut, I.N. & Boldyreva, O.Y. (2005). Catalytic activity of WO₃ and MoO₃ with Pt and Pd additives in oxidation of hydrogen. *Theoretical and Experimental Chemistry* **41**(5), 329-333.
- Yoshimura, K., Bao, S., Yamada, Y. & Okada, M. (2006). Optical switching property of Pd-capped Mg-Ni alloy thin films prepared by magnetron sputtering. *Vacuum* 80, 684-687.
- Zayat, M., Reisfeld, R., Minti, H., Orel, B. & Svegl, F. (1998). Gasochromic effect in platinum-doped tungsten trioxide films prepared by sol-gel method. *Journal of Sol-Gel Science and Technology* 11(2), 161-181.
- Zayim, E.O., Turhan, I., Tepehan, F.Z. & Ozer, N. (2008). Sol-gel deposited nickel oxide films for electrochromic applications. *Solar Energy Materials & Solar Cells* **92**, 164-169.
- Zelazowska, E. & Rysiakiewicz-Pasek, E. (2008). WO₃-based electrochromic system with hybrid organic-inorganic gel electrolytes. *Journal of Non-Crystalline Solids* **354**, 4500-4505.
- Zhang, L., Xiong, S., Ma, J. & Lu, X. (2009). A complementary electrochromic device based on polyaniline-tethered polyhedral oligomeric silsesquioxane and tungsten oxide. *Solar Energy Materials & Solar Cells* 93, 625-629.

Appendix A - List of transparent conductor manufacturers

| Manufacturer | Illustration | Product | T _{vis} | T _{sol} | Tuv | Sheet resistance | Size | Further Information |
|---|-----------------------|---|--------------------------------|------------------|-----|-------------------------|------------------|---------------------------------------|
| Transparent conducting ITO | 1 | | | | | | | 1 |
| präzisions glas & optik, Gmbh Im Langen Busch 14 D-58640 Iserlohn, GERMANY Tel: +49 2371 77679 0 Fax: +49 2371 77679 70 info@pgo-online.com www.pgo-online.com | | CEC-series | - | ~0.70 | - | < 5 up to 10 000 Ω/□ | - | - ITO-coated glass |
| Diamonds Coatings Limited Unit 2a, Harvey Works Ind. State | | DIAMOX ITO | T _{max} 0.79- 0.89 | - | - | 10 45 50 0/- | 100 x 100 | |
| Shelah Road, Halesowen, UK Tel: +44 845 1630603 Fax: +44 845 1360604 www.diamondcoatings.co.uk | | DIAMOX + ITO | T _{max} 0.93- 0.85 | - | - | 10 to 50 Ω/□ | cm ² | - ITO-coatings |
| AGC Asahi Glass co.Ltd Strawinskylaan 1525 1077 Amsterdam, NETHERLANDS Tel: +31 20 5736040 Fax: +31 20 5753191 www.agc.co.jp | | - | - | - | - | Down to 1 Ω/□ | - | - ITO coated glass |
| Transparent conducting PEDC | от | | | | | | | |
| H.C. Starck GmbH Im Schleeke 78 - 91 38642 Goslar, GERMANNY Tel: +49 53 21 7 51-0 Fax: +49 53 21 7 51-61 92 www.clevios.com | 50 | Clevios ™ P grades | > 0.80 | - | - | Down to 150 Ω/□ | - | - PEDOT coating |
| Agfe-Gevaert Septestraat 27 B-2640 Mortsel, BELGIUM Tel: +32 3 444 2111 Fax: +32 3 444 4485 <u>Info.orgacon@agfa.com</u> <u>www.agfa.com</u> | | Orgacon TM | - | - | - | < 200 Ω/□ | - | - PEDOT coating |
| Transparent conducting carbo | n nanotubes | | | | | | | |
| NANOCS 244 Fifth Avenue, #2949 | | ITO-series | > 0.85 | - | - | 8 up to 100 Ω/□ | | - ITO |
| 10001 New York, USA Tel: +1 888 908 8803 Fax: +1 917 591 2212 | 4575 | CNT-series | - | - | - | - | - | - Carbon nanotubes CNT |
| sales@nanocs.com www.nanocs.com | SIG rate Nervous CNTe | NCS-series | - | - | - | - | | - Nano Gold Coating |
| Chengdu Organic Chemicals Co.Ltd Tel: +86-28-85236765 85228839 Fax: +86-28-85215069 85223978 carbon@cioc.ac.cn www.timesnano.com | | SWCNT | - | - | - | EC > 100 S/cm | - | - Single-wall Carbon nanotubes NTC |
| Unidym, Inc. 1430 O'Brien Drive, Suite G Menlo Park, CA 94025, USA Tel: +1 650 462 1935 Fax: +1 650 462 1939 <u>www.unidym.com</u> | | HIPCO [®] Single- Wall Carbon Nanotube | - | - | - | - | "large- area" | - Carbon nanotubes CNT |

| Manufacturer | Illustration | Product | U _{window} W/m²K | Tvis | T _{sol} | Tuv | SF | Durability | Max Size | Electrical demand | Further Information |
|--|--|--------------------------------|------------------------------|------------------------------------|------------------------------------|--------------------------------------|----------------------------------|-------------------|------------------------------|--|--|
| Commercially available ele | ctrochromic windows | and devices | | | | I | | | | | |
| | | Classic TM | 1.65 1.65 | 0.62 - 0.035 0.62 - 0.035 | 0.40 - 0.015 0.40 - 0.015 | 0.056 - 0.008 0.004 - 0.001 | 0.48 - 0.09 0.48 - 0.09 | | | | - Electrochromic windows for building applications |
| SAGE Electrochromics, Inc. | | See Green TM | 1.65 | 0.48 - 0.028 | 0.19 - 0.01 | 0.04 - 0.006 | 0.44 - 0.09 | 100 000 cycles | | | - Switching time of 3 to 5 minutes - 10 years |
| One Sage Way Faribault, MN 55021 USA Tel: +1 877.724.3321 | | Cool View Blue TM | 1.65 | 0.40 - 0.023 | 0.30 - 0.01 | 0.000 - 0.000 | 0.46 - 0.09 | 30 yrs | Up to 108 x 15 | Supply : 5 VDc | warranty - Only |
| Fax: +1 507.333.0145 sales@sage-ec.com http://www.sage-ec.com/ | | Clear-as-Day ™ | 1.65 | 0.35 - 0.019 | 0.31 - 0.01 | 0.000 - 0.000 | 0.46 - 0.09 | -30 to 60°C | 0 cm ² | | commercially available smart windows for exterior applications which passed ASTM E-2141-06 - WO ₃ -based |
| EControl-Glas GmbH & Co. KG Glaserstr.1, 93437 Furth im Wald | | EControl® Double Glass | 1.1 | - | 0.50 - 0.15 | 0.05 - 0.005 | 0.36 - 0.12 | | 120 | 5 VDc | - Electrochromic windows for building applications |
| GERMANY Tel: +49 9973 858 330 Fax: +49 9973 858 331 info@econtrol-glas.de www.econtrol-glas.de | GERMANY Tel: +49 9973 858 330 Fax: +49 9973 858 331 info@econtrol-glas.de | EControl® Triple Glass | 0.5 | - | 0.45 - 0.14 | 0.02 - 0.003 | 0.30 - 0.10 | - | 120 x 220 cm ² | < 0.5 Wh/m ² | - According to DIN EN ISO 12543-4 for exterior insulating glass -WO ₃ -based |
| GESIMAT GmbH Koepenicker Str.325 12555 Berlin, GERMANY Tel: +49 30 473 89 251 Fax: +49 473 89 252 <u>www.gesimat.de</u> | | - | - | 0.75- 0.08 | 0.52- 0.06 | - | - | - | 120 x 80 cm ² | 0.5/2.2 V DC 0.04 Wh/m ² | - Electrochromic window based on EC and active counter-EC -WO ₃ + active CE |
| ChromoGenics AB Märstagatan4, SE-75323 Uppsala, SWEDEN Tel: +46 18 430 04 30 <u>info@chromogenics.be</u> <u>www.chromgenics.se</u> | - | - | - | - | - | - | - | - | - | - | - Electrochromic window based on WO and NiO |
| Saint Gobain Sekurit Viktoriaallee 3-5, 52066 Aachen, GERMANY Tel: +49 241 947 2604 <u>contactSekurit@Saint- Gobain.com</u> <u>www.sekurit.com</u> | | SGS Electrochromic Glass | - | 0.40- 0.04 | 0.20- 0.02 | - | - | -25 to 90°C | - | 1.5 V DC < 0.1 Wh/m ² | - Electrochromic window for automotive applications |
| IP Glass Technology B.V. 159 Groenendaal, | | SPD Glass | | | | | | | | | > Electrochromic |
| 3011 SR Rotterdam, NETHERLANDS Tel: +31 10 213 67 52 | | ECD Glass | - | - | - | - | - | - | - | - | Glass in cooperation with SAGE |
| Fax: +31 10 213 17 09 info@intraprojects.com www.intraprojects.com | | LCD Glass | | | | | | | | | Electrochromics |
| GENTEX Corporation 600 North Centennial St., Zeeland 49464 Michigan, USA Tel: +1 616 772 1800 Fax: +1 616 772 7348 <u>www.gentex.com</u> | | Gentex Auto- Dimming | - | - | - | - | - | - | - | - | - Electrochromic mirrors for automotive applications. |
| AJJER LLC. 4541E Fort Lowell Road, Tucson AZ 85715, USA Tel: +1 520 321 7680 ext 28 Fax: +1 520 321 0030 aagrawal@gwestoffice.net www.ajjer.com | | Electrochromix Inc | - | - | - | - | - | - | - | - | - Electrochromic automotive mirrors & building glazing |

| Manufacturer | Illustration | Product | U _{window} W/m²K | Tvis | T _{sol} | Tuv | SF | Durability | Max Size | Electrical demand | Further Information |
|---|---------------------------|--------------------------------|------------------------------|--|------------------------------|--------------------|--------------------------|---|---|---|---|
| Commercially available liquid crystal-based smart windows and devices | | | | | | | | | | | |
| SmartGlass International, Ltd. (See SPD-based smart windows) <u>www.SmartGlassinternatio</u> <u>nal.com</u> | | LC SmartGla | ass 1.3 | 0.65 - 0.58 | 0.51- 0.49 | 0.06 - 0.06 | - | 3 10 ⁶ cycles 12 yrs -20 to 50°C | Up to 98.6 x 29 0 cm ² | 65- 110 VAc < 200 mA/ m ² 5 W/m ² | - Polymer- dispersed liquid crystal device (PDLC), Diffuse light when switched on |
| DreamGlass C/ Cañada, 15. 28860 Paracuellos del Jarama, Madrid, SPAIN | | DreamGlass V1® | | - | 0.75- 0.71 (hazed) | - | - | -10 to 50°C | 120 x 30 0 cm ² | Supply: 60-80 VAc Power: 10 W/m ² | - Liquid crystal device (LC) |
| Tel: +34 91 658 42 45 Fax: +34 91 658 14 51 www.dreamglass.es | | DreamGlass V2 ® | - | - | 0.79- 0.75 (hazed) | - | - | 0 to 65°C | 100 x 30 0 cm ² | Supply: 100-120 VAc Power: 8 W/m ² | |
| Saint-Gobain Glass Les Miroirs 18, avenue d'Alsace 92400 Courbevoie, | | Priva-Lite 55 (11mm) | 5.2 5.6 - 5.8 | 0.77 - 0.76 | - | - | 0.63 - 0.64 | -20 to 60°C | 100 x 280 cm ² | 230 VAc < 5 W/m ² | - NCAP LC; Haze 0.075 - 0.90; Reflectance 0.19- 0.18 |
| FRANCE Tel: +33 1 47 62 30 00 glassinfo@saint-gobain- glass.com www.sggprivalite.com | | Priva-Lite 55 (28mm) | 5.2 1.3 - 2.6 | 0.69 - 0.68 | - | - | 0.59 - 0.59 | | | | - NCAP LC; Haze 0.075 - 0.90; Reflectance 0.23- 0.23 |
| LTI Smart Glass Inc. 175 Crystal Straat PO Box 2305 Lenox, MA 01240, USA Tel: +1 413 637 5001 Fax: +1 413 637 5004 <u>http://ltisg.com/3.0/switcha ble.php</u> | Note one and other states | - | - | - | - | - | - | - | - | 110 VAc | - Liquid crystal device (LC) -Bulletproof privacy glazing |
| Nippon Sheet Glass Co., Ltd. 2-1-7 Kaigan, Minato-ku Tokyo, 105-8552, JAPAN Tel: +81 3 5443 9522 http://www.nsg.co.jp/en/ | | UMU tm | - | 0.69- 0.12 (<i>Lampe</i> <i>rt2003</i>) | - | UV instabl e | - | -20 to 60°C | 180 x 275 cm ² | 100 VAc 3.5 W/m ² | - NCAP LC for automotive and building applications |
| Scienstry, Inc. 1110E Collins Blvd.Ste120, Richardson TX 75081, USA Tel: +1 972 690 5880 Fax: +1 972 690 5888 info@scienstry.us www.scienstry.us | | NPD-LCD | - | - | - | - | - | - | - | - | - Liquid crystal glazing (LC) - 0.145 up to 3.3 mm - < 5 up to 10 000 Ω/□ |
| Innovative Glass Corporation (See SPD-based smart windows) <u>www.innovativeglasscorp.c</u> om | | LC Glass ™ | 1.6 | 0.77- 0.56 | - | 0.01 | - | -20 to 70°C | 260 x 488 cm ² | 120 VAc 130 mA/m ² 15.5 W/m ² | - Liquid crystal device (LC) |
| Commercially available sus | spended-particle-base | d smart wind | ows and devic | es | 1 | | 1 | | | | |
| Research Frontiers Inc. 240 Crossways Park Drive, Woodbury 11797 New York, USA Tel: +1 516 364 1902 Fax: +1 516 364 3798 http://www.refr-spd.com | | SPD Smart ^T | м | - | - | - | - | -40 to 100°C | Max. width 150 cm | | - SPD for automotive and building applications |
| SmartGlass International, Ltd. Unit 21, Cookstown Industrial Estate Tallaght, Dublin 24, IRELAND Tel: +353 1 4629945 Fax: +353 1 4629951 info@smartglassinternation <u>al.com</u> www.SmartGlassinternatio nal.com | | SPD SmartGlass ¹ | м 1.3 | 0.49 - 0.0024 | - | 0.005 - 0.005 | - | 3 10 ⁶ cycles 12 yrs -20 to 50°C | Up to 98.6 x 29 0 cm ² | 65- 110 VAc < 200 mA/ m ² ~ 5 W/m ² | - Suspended particle device (SPD) |
| CRICURSA Cristales Curvados S.A. Cami de Can Ferran s/n Pol. Industrial Coll de la | | CRI- Regulite | A 1.29 B 1.29 | 0.17 - 0.004 0.276 - | 0.23 - 0.11 0.269 - | - | 0.35 - 0.21 0.39 - | > 1 000 00 0 cycles -30 to | Up to 100 x 30 0 cm ² | Supply: 80- 220 VAc Power: | - Suspended particle device (SPD) |
| Maya 08403 Granollers (Barcelona), SPAIN | | | B 1.29 C 1.29 | 0.012 0.333 - 0.029 | 0.132 0.298 - 0.142 | - | 0.23 0.43 - 0.22 | 90°C | | $< 5 \text{ W/m}^2$ | |

| Manufacturer | Illustration | Product | U _{window} W/m²K | Tvis | T _{sol} | Tuv | SF | Durability | Max Size | Electrical demand | Further Information |
|---|--------------|---|------------------------------|--|------------------|------|----------------|---------------------------------------|------------------------------|--|--|
| Tel: +34 93 840 4470 Fax: +34 93 840 1460 <u>cricursa@cricursa.com</u> <u>www.cricursa.com</u> | | D | 1.29 | 0.445 - 0.091 | 0.344 - 0.180 | - | 0.48 - 0.30 | | | | |
| American Glass Products Company AGP Europe GmbH, Ruhralle 9D 44139 Dortmund, GERMANY Tel: +43 231 9525 286 agpeurope@agpglass.com/ http://www.agpglass.com/ | | VARIO Plus Polar | - | 0.79 - 0.49 | - | ~0 | - | > 100 000 cycles -20 to 65°C | Maximu m width: 1.1 m | Supply: 110-220 Vac Power: 16 W/m ² | - Suspended particle device (SPD) - Hazing from 8 to 95% |
| | | VARIO Plus Sky | - | 0.50 - 0.04 0.40 - 0.01 0.10 - 0.01 | - | ~0 | - | | Maximu m width: 1.0 m | Supply: 110-220 Vac Power: 5 W/m ² | - Suspended particle device (SPD) |
| PLEOTINT L.C.C. 7705 West Olive Road, West Olive MI 49460, USA Tel: +1 616 738 8540 Fax: +1 616 738 7661 <u>info@pleotint.com</u> www.pleotint.com | | Sunlight Responsive Thermochromi c SRT | - | 0.54- 0.04 | - | - | - | - | - | - | - Thermochromic device |
| Innovative Glass Corporation 130 Newton Road Plainview, NY, USA Tel: +1 516 777 1100 Fax: +1 516 777 1106 info@innovativeglasscorp. <u>com</u> www.innovativeglasscorp.c <u>om</u> | | SPD Smartglass ™ | 1.6 | 0.50- 0.01 | - | 0.01 | - | -30 to 90°C | 260 x 488 cm ² | 120 VAc 16 mA/m ² 1.9 W/m ² | - Suspended particle device (SPD) |